





ANNUAL REPORT 1965-66

NATIONAL PHYSICAL LABORATORY.
NEW DELHI-12

THURST SHADON

The state of the s

Printed at: SATYA PRAKASHAN 59/26 Rohtak Road, Delhi - 5.

CONTENTS

		PAGE
Report of the Director	600	1
Research Projects—Appendix I	bed	14
Developmental Projects—Appendix II	***	52
Standards—Appendix III	866	71
Calibration and Testing—Appendix IV	*	76
Service to institutions/Industry—Appendix V		80
Pilot Plants—Appendix VI		86
Workshop—Appendix VII		94
Library—Appendix VIII		96
Patents filed—Appendix IX	tens	96
Sponsored Sehemes—Appendix X		97
Publications—Appendix XI		98
ISI Meetings—Appendix XII		106
Foreign Deputation—XIII	***	110
Appointments and Promotions—Appendix XIV	***	112
Honours and Awards—Appendix XV		112
Guest Workers—Appendix XVI		113
Lectures by Visiting Scientists—Appendix XVII	1.5.5	114
Lectures by NPL Scientists—Appendix XVIII		116
Budget—Appendix XIX	***	123
Staff—Appendix XX	***	123
Membership of Committees—Appendix XXI	***	10=

REPORT OF THE DIRECTOR, FOR THE YEAR 1965-66, TO THE EXECUTIVE COUNCIL OF THE NATIONAL PHYSICAL LABORATORY, NEW DELHI - 12

In previous years it had been the practice to submit the Annual Report of the Laboratory to the Executive Council. The technical and the administrative matters of importance were published as a part of the Annual Report of the CSIR. Annual report of the Laboratory has not been published separately so far. During the last two years, the work of the Laboratory has been put on project basis and the report for the year 1965-66 has been drawn accordingly.

At the beginning of the year, Shri G.D. Jogleker was the Scientist-in-Charge of the Laboratory before I had taken over as the Director on the 26th May, 1965.

Report of Estimates Committee

The work of the Laboratory has been scrutinized by the Estimates Committee of the Lok Sabha and Hundred and Third Report of the Committee, gives their findidgs. For a period of over six months, some members of the staff had to devote considerable part of their time to the work of the Committee, as the information asked for covered a wide range of the activities of the Laboratory spread over a fairly long period.

On the basis of their investigation, the Committee has made certain recommendations which are being implemented. The Committee strongly recommended that the National Physical Loboratory should regularly and in time, bring out its Annual Report and circulate it amongst industry and other laboratories/institutions and universities who are interested in the subject. In line with the recommendation, this is the first time that the report is being published.

NPL Technical Bulletin

A significant thing that has been undertaken during the current year is the starting of the quarterly publication of the NPL Technical Bulletin from January 1966, and this has been noted by the Estimetes Committee in their Report. This would enable the Laboratory to maintain close liaison with the universities and other research institutions in the country and attract the attention of the public and the industrialist to the work of the Laboratory which is of national importance. With the publication of the bulletin, the lacuna that was so far existing has been removed.

Open Day

The Laboratory observed "Open Day" for the first time in January 1965, to acquaint the public and industry with the work of the Laboratory. The Estimates Committee commended this practice and hoped that this practice would be continued in future also. It is hoped to observe the next "Open Day" in January, 1967. (Figs. 1 and 2).

Work for Defence Department

The Laboratoryi's actively busy in solving a number of problems for the Defence department. During the fiscal year, the country had to face hostilities with Pakistan. Without going into the details, we will only mention that the N.P.L. played its part in helping the defence efforts of the country by its scientific work.

Materials Group

Major effort is being done in advanced countries to develop research in Materials Science and Engineering. The importance of this subject has been increasingly appreciated to meet the needs of the growing technology. The National Physical Laboratory is establishing a Materials Group. This is an interdisciplinary activity, and forms a part of the perspective plan of the Laboratory, and has been noted by the Estimates Committee.

Get Together

A 'Get Together' between Indurstries and Research Laboratories was organised by the C.S.I.R. at the N.P.L. on December 20-21, 1965. Decisions were taken on assignment of Research and Development projects to various laboratories and research institutions. The projects were classified as high priority and regular. The N.P.L. has been assigned the following eleven projects on a high priority basis:

- 1. Variable Capacitors,
- 2. Multicontact Relays.
- 3. Carbon Composition Resistors.
- 4. Steatite Water Switches.
- 5. Ferrites (Raw materials).
- 6. Ferrite cores for miniature transformers.
- 7. Carbon tracks for volume controls.
- 8. Polyester capacitors.
- 9. Ultrasonics.
 - (a) Ultrasonic cleaners.
 - (b) Ultrasonic therapy units.



Fig. 1. Visitors to the National Physical Laboratory on Open Day.



Fig. 2. Visitors to the Exhibition on the Open Day,




Fig. 3. Set up for Velocity Measurement in Sand Samples.

(a) Oscillator, (b) Amplifier, (c) Pulser, (d) Vibrator, (e) C.R O., (f) Sample Holder, (g) Pick up, (h) Frequency Analyser



Fig. 4. Sound Attenuation Measurement in Soil in Situ. (a) Oscillator, (b) Amplifier, (c) Vibrator, (d) Pick-up, (e) Frequency Analyser, (f) Vibration pick-up preamplifier.

- (c) Ultrasonic surgery units.
- (d) Ultrasonic generators.
- (e) Echo sounders for fishing industries.
- 10. Semi-conductor Grade Silicon.
- 11. Design of Electromagnetic Feeders, Capacity 50 to 600 tons/hr.

These items would form part of the new projects.

We have also been asked to take up the following two projects on high priority by the Electronic Group in the Scientific Advisory Committee to the Cabinet on the recommendations of the Electronics Committee.

- (a) Carbon composition resistors required by defence.
- (b) Setting up of comprehensive Testing and Standardisation facilities for Electronic Components.

Of the above components, the industry has evinced an interest in three viz., carbon tracks for volume controls, variable capacitors and polyester capacitors.

Organisation

The divisions in the Laboratory are being maintained so that scientists of similar disciplines have a chance to work together. However, the work has been oriented project-wise which often requires inter-division collaboration. This is being encouraged.

In describing the scientific activity of the Laboratory, we have classified the projects under six separate categories, namely; (I) Research (2) Development, (3) Standards, (4) Calibration and Testing, (5) Service and (6) Pilot plant. A complete list of the projects under these headings is given in the Appendices. I to VI. In this brief report, it would not be possible to discuss all the projects. However, to give an idea of the entire spectrum of the scientific work and the achievements, we are mentioning only a few selected projects.

1. RESEARCH ACTIVITIES

Propagation of Sound Waves in Granular Media

A study has been made of the propagation of sound waves in granular media with reference to sand and soil. (Figs. 3 and 4). The results show that at high frequencies, the use of earth as a medium of sound propagation for long range transmission is limited. However, the results have shown that sand and soil can be used effectivily for sound insulation. This work formed a part of the thesis for the Ph. D degree of one of the members of the staff.

Chemical Kinetics of Reactive Systems

The determination of chemical kinetics of reactive liquid system of biological and non-biological origins by ultrasonic methods has shown that these methods can be used for the study of chemical kinetics. This work formed a part of the thesis of the Ph.D degree of one of the members of the staff.

Noise Survey

In big cities one of the causes for fatigue is the noise made by transport vehicles, industrial machinery, aeroplanes, etc. A few years back the noise survey was carried out in cities like Delhi and Bombay and during the period under review, a similar study was undertaken for the city of Calcutta. (Fig. 5). Such survey would enable the civic authorities to take effective measures to reduce the noise to the desired level.

Acoustical Requirements of Auditoria

For the past few years the Laboratory has been advising various institutions all over the country with acoutic design features. This advice has been well appreciated by the institutions concerned. During the year under report, field measurement of some of the auditoria had been carried out and the data analyzed. This is forming one of the important features of the work of the Laboratory. (Fig. 6).

Clinical Thermometers

Clinical thermometers are usually marked as "½ mt.", 1 mt.", etc. One is lead to believe that these indications refer to the time during which the thermometer will certainly acquire the body temperature, when properly applied. As a precaution, some doctors advise that the thermometer should be applied for twice the time marked on it. But it is well known that experimental work on biophysics has shown that this is not quite correct. The time that a thermometer takes to acquire the body temperature depends not only on the physical constants of the thermometer, but also on the environmental conditions, the position of the thermometer in the human body and to a much greater extent on the bio-physical condition of the part of the body where temperature is being measured,

In fact the thermometer should be kept in position till it would not rise any further, and therefore the time required would vary from person to person. Solution to this problem was found after experimenting on a large number of "½ mt." thermometers of different makes, both Indian and imported, supplied by the Indian Standards Institution. The results of these investigations formed the basis of the Time Rating prescribed for the Clinical Thermometers, in the Indian Standard Specification (IS: 3055-1965).

Thermal Conductivity Measurements

The Laboratory is equipped to carry out thermal conductivity measurements on insulating materials, by the 2-specimen, gaurded hot



Fig. 5. Noise Survey of Calcutta.



Fig. 6. Inside view of the Tagore Theatre Chandigarh from stage showing raked seats, resonators in back partition and exposed trusses in the ceiling.

plate method. The design limitations of this apparatus are such that for materials, with aggregates of 5 to 6 cm and large, values of thermal conductivity cannot be tested.

During this year, a steady state, radial heat flow method of finding thermal conductivity was developed for large aggregates, and large conductivity blocks such as those of heavy concrete. The results of the tests have been used for designs being made by the Atomic Power Project.

Battery Separators

Battery separators play a vital role in the life and performance of batteries. It has been found that the influence of the separators depends on the physical properties of the separator, such as porosity and permeability. These factors depend on the pore size and pore size distribution in the separator. It was shown earlier by work carried out in the Laboratory that separators with a pore size between 4 and 14 microns give good performance because the passage of antimony ions from the positive grid to the negative plate is not easy and thus the local action at the negative plates gets reduced. Further work was carried out on this aspect and it was found that the efficiency of a separator is better, if the calculated resistance is low, and if the product of porosity function and surface area is high. It has also been found that seperators of high porosity are better but the porosity should not be due to closed pores since closed pores cause an increase in resistance. There seems to be no correlation between permeability or mean pore size and the performance of separators. This work has attracted attention of the battery manufacturers and users throughout the world.

Rheological Properties of Carbon Mixes

In the manufacture of carbon products, two methods of forming are used, viz., moulding and extrusion. In moulding there is little flow of material but in extrusion the final product is formed due to the flow of material through the extruding chamber and nozzle. If the flow is not proper, the extruded articles are defective. To understand the flow characteristics, it is necessary to know the rheological properties of the binder mixed mass at the shear rate obtainable in extrusion. Different types and sizes of rods and tubes are being extruded by the well known firms, but the factors governing the process of extrusion remains a secret with them. To understand the rheological properties of the extruded mass the Laboratory undertook systematic study of this important aspect, and a number of papers have been published on this subject. The Laboratory was the first to show the importance of these studies as far as the extrusion of carbon products is concerned. During the year the parallel plate method for determining the rubberlike modulus and relaxation time has been completed.

Projector Carbons

In the manufacture of projector carbons, carbon tubes are first extruded and baked and then filled with light giving salts and baked again. This is the method at present being used by all the manufacturers af projector carbons. This method requires two operations of baking, and if

the filling of the tubes with light giving salts is not proper and continuous improper burning of the rods takes place. To avoid the two processes required in the manufacture and also to get a continuous core mix for proper burning of the carbons, a new method was developed by the Laboratory in which simultaneous extrusion of the shell and the core mix takes place. Thousands of rods of different sizes have been extruded with this method and have given satisfactory results in Laboratory tests and in actual use in theatres. A few thousand rods made by this process have also been sold. The simultaneous extrusion of the core and the shell is a significant contribution of the Laboratory to the Carbon Technology (Fig. 7).

Platinum Resistance Thermometers

A study of the properties of materials at low temperature is of importance and in this connection, thermometers are required for the measurement of the temperature. Eight platinum resistance thermometers over the range 450°C to -183°C have been constructed. These have been calibrated at several thermal equilibrium stages known as fixed points'. The accuracy of temperature measurement with these standard platinum resistance thermometers is 0.001°C. It is proposed to extend the range of platinum resistance thermometry down to the liquid hydrogen point, i.e., -253°C. It is necessary to keep on recalibrating these thermometers occasionally for checking their reliability. The N.P.L. is now in a position to make available the technical know how to other laboratories and industrial institutions in the country who may be interested in the construction and calibration of platinum resistance thermometers. (Fig. 8).

Daylight Studies

The colour of objects under different lights differ depending on their absorbing and reflecting properties. They are also affected by the distribution of energy in the different spectral colours in the light sources in which they are viewed.

Daylight influences man's visual activities, as a human eye is able to distinguish such shades in colour more easily under natural daylight than under artifical daylight, and feels that the real appearance of an object is the one seen in natural daylight. The need for a standard lamp of a definite spectral distribution is felt. But as the quality of daylight itself varies with different hours of the day and for different days of the year depending on the weather conditions, it is necessary to make a systematic study of the colour and spectral distribution of the daylight, and then select a few ideal daylight colours, and adopt them as standards for the daylight for use in industry and for general purposes. This data, along with the data from other countries, will be useful for the Commission Internationale de l'Eclairage which is meeting next year to choose the International Artificial Standards for daylight which can be used (1) in Industrial inspections, (2) for visual and photoelectric colorimeter, and (3) for the reduction of spectro-photometric data for colour specification for new materials and manufactured goods.

It is also necessary to note the luminance of the sky in this connection, and therefore work has been undertaken in the Laboratory, and a recording




Fig. 7. Projector carbons of different sizes made by the new method.


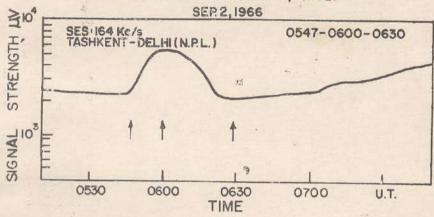


Fig. 8. Coiled Coil Sensor of the Platinum Resistance Thermometer.



Fig. 9. Sky Scanner.

IONOSPHERIC EFFECTS OF SOLAR FLARES RADIO PROPAGATION UNIT, N.P.L.



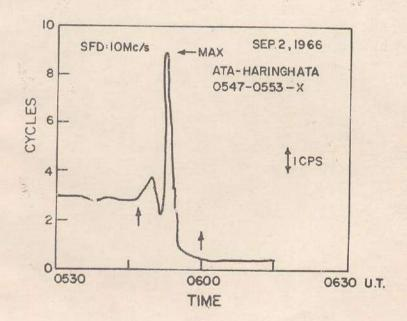


Fig. 10.




Fig. 11. Rocket Payload.




Fig. 12. Solar Radiometer




Fig. 13, Satellite Signal Receiving System.

sky scanner which continuously scans the entire sky has been developed for the measurement of the luminance of the sky. (Fig. 9). It is proposed to collect data of the luminance distribution of sky at Delhi and other places in India for different sky conditions.

Radio and Space Physics

The Laboratory participated in the programme of the International Quiet Sun Year which were internationally planned for the period of minimum solar activity, 1964-65, and carried out important work in the fields of (i) ionosphere, (ii) solar-terrestrial relationships and (iii) space research.

One of the most extensive radio patrol of solar flares involving eight equipments covering a frequency of 27 Kc/s to 30 Mc/s was maintained. (Fig. 10). Special service to manned space flights, especially Gemini 6 and 7 rendezvous was provided.

The aeromony of the ionosphere, where a great number of reactions occur, is still inadequately known. An entirely new and comprehensive approach to ion kinetics was made in the light of the recent space measurements of solar X.U.V. radiation, ion composition and electron density profiles and new laboratory measurements of rate co-efficients.

New work on the combined use of sudden Ionospheric Disturbances and satellite X-ray measurements was done for the determination for the effective recombination coefficient in the lower 10nosphere.

A new project involving the measurement of sudden frequency deviations in the reception of a standard frequency signal was started for patrolling the solar flares and for studying the physics of the ionosphere.

Rocket payload for the new experiment proposed by this unit for the study of D region was constructed and tested. (Fig. 11). The main equipment is the riometer which measures the changes in cosmic noise absorption as the rocket goes up.

A new multi-frequency analysis technique was developed for the determination of the F region contribution to normal cosmic noise absorption. Another technique was developed to estimate the F region effects on sudden cosmic noise absorption events.

A solar radiometer was constructed and installed and regular measurements were made of solar radio flux at 2000 Mc/s which is a good index of solar activity. (Flg. 12).

An atmospheric model for solar minimum condition was developed using the satellite drag measurements. In this model, the height variation of the concentration of atmospheric constituents like N₂, O₂, O, He and H together with atmospheric scale height (H), mean molecular mass (m) and atmospheric temperature (T) in the height range 100-700 km was given for diurnal minimum, average and maximum conditions.

The Laboratory is participating in the programme of S-66 polar beacon satellite observations, internationally planned for ionospheric research, since its launch in October, 1964. (Flg. 13 and 14). Special study was made of the outer ionosphere and its relation with solar activity and magnetic activity.

Thin Films

The study of matter in the form of thin films has become a new tool for investigating the fundamental properties of solids. The structure of films influences their physical properties. It is important to study the effect of the nature and temperature of the substrate, the rate of evaporation, the pressure and the residual atmosphere in the chamber during the process of deposition of films on the nucleation and growth phenomena of thin films.

Such studies are helpful in the development of thin film optical, electronic and magnitic devices.

The work carried out in the Laboratory on thin films has been in different directions. The optical properties of thin films of metals and dielectrics are being studied for the determination of N and K values. To understand the structure of thin films of vanadium and titanium, the measurements of electrical conductivity and optical reflections are being carried out.

The work on the preparation of thin films interference filters has been undertaken. For the first time in the country a thin film tellurium type transistor has been fabricated and cadmium sulphide transistor is under fabrication. One of the members of the staff has submitted a thesis for the Ph. D. degree on the study of phase transformation of thin films by electron diffraction.

Work on thin films will be one of the important projects to be handled by the Materials Group that is being established.

Growing of Single Crystals

Considerable work is being carried out on growing of single crystals and studying their properties. Last year a Zone Refining Furnace was obtained and is now being commissioned. With the Zone Refining Furnace it would be possible to have highly pure crystals which could be used for the study of their characteristics as well as for making solid state devices.

This work will also form an important part of the work to be carried out by the Materials Group.

2. DEVELOPMENTAL ACTIVITIES

A 3000 kg. Dead-Load Testing Machine

With the industrial development of the country a large number of manufacturing firms are installing testing machines for determining the

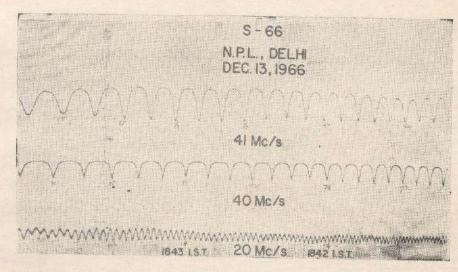


Fig. 14. Faraday Fading Record of Satellite Transmissions.

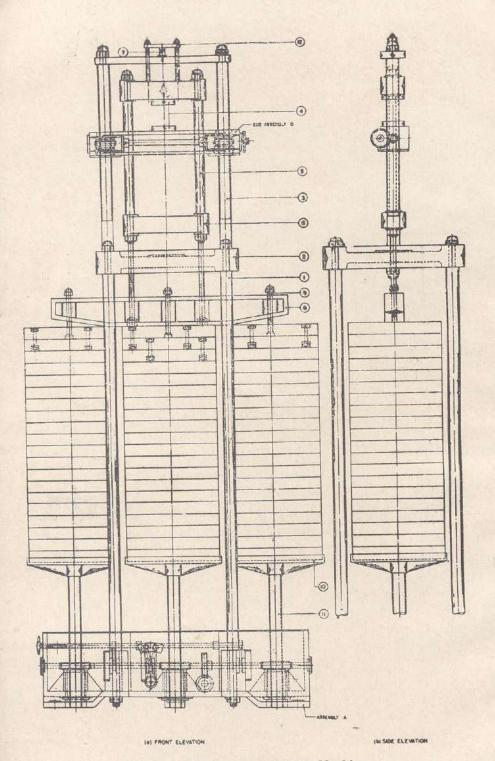


Fig. 15. 3,000 kg. Dead Weight Machine.

(1) Columns, (2) Base block, (3) Threaded columns, (4) Circular plates, (5) Tie rod, (6) Upper & lower platens, (7) Ball & socket arrangement, (8) Small beam, (9) Links, (10) Pan, (11) Loading screw.

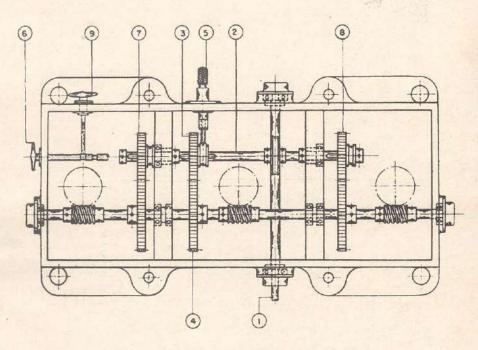


Fig. 16. 3,000 kg. Dead Weight Machine.

(1) Shaft (2) Shaft (3) Sliding gear (4) Gear (5) Shifting lever (6) Shifting lever (7, 8) Gears.




Fig. 17. Centrifuge for Shake-Down Test.




Fig. 18. Accuracy Test at 42°C.

strength of materials. These machines are generally calibrated with proving rings, the manufacture of which has now started in the country. A number of proving rings are received in the Laboratory for calibration. During the year under review, 122 proving rings were calibrated. The calibration is done against an imported standard. In other countries it is the practice to use dead-load machines for the calibration of proving rings. The necessity for having such a machine was greatly felt and a three thousand kg dead-load testing mechine has been designed and built in the N.P.L. workshop and is shown in Figs. 15 and 16. The fabrication of this machine completes the first stage of the programme of developing primary standards within the country for the calibration of load measuring devices like proving rings, dynamometers and standardising boxes.

The machine can be used for calibration of load measuring devices, both in compression and in tension. The accuracy is better than 1 part in 25,000. It is proposed to publish details of the machine separately as a Technical Report of the Laboratory.

Equipment for Large Scale Testing of Clinical Thermometers

Clinical thermometers were being imported until a few years back, but now with the industrial development of the country, manufacture of these has been taken up by a number of firms. Some of them are also manufacturing other types of glass thermometers. The importance of testing the clinical thermometers need not be emphasised and to help the industry, the NPL has done considerable amount of work in the selection of methods and procedures for the testing of thermometers. Several suggestions have been made in order to make clinical thermometers suitable for the liant climates, conditions and resources of manufacture. They have since been incorporated in IS: 3055-1965.

On a special request by the Indian Standards Institution, complete and uptodate testing facilities for carrying out all this work on a production basis have been developed. The installation is completely indigenous and is capable of inspecting 5000 clinical thermometers per shift of 8 hours. It is proposed to carry out operational research on the installation, as a second step. (Fig. 17 and 18).

The facilities have been made available to public on payment of fees. Some manufacturers have already started improving their products in order to satisfy these tests.

The public can ensure reliability of doctor's thermometers by insisting on thermometers tested according to the Indian specifications.

Infrared Spectrometer

The development of sophisticated instruments, apparatus and equipment, required for research is of primary importance, and has become much more so due to the restrictions put, on account of the difficulties of acute foreign exchange. Mention has already been made of the design and fabrication of 3000 kg dead-load testing machine. An instrument which

is being developed is a cheap automatic recording grating spectrometer for the region 1-3 microns. The instrument in the development stage is shown in Fig. 19. The instrument consisting of the optical layout, the chopper, grating and the lead sulphide detector, is enclosed in a box of of suitable dimensions. The grating can be set in any position from drive through a gearing arrangement (ratio 25:1). The grating is driven by a motor which makes one rotation in 24 hours. The chopper disc contains 32 slots and is mounted on a 1500 r.p.m., a.c. motor and gives a chopping frequency of 800 cycles per second. The electronic arrangement uses a phase sensitive homodyne detector system at zero frequency. At present the grating and lead sulphide detector are imported articles but the lead sulphide cell of suitable sensitivity is being developed. The wave length limit could be extended to 7 microns with the help of a lead selenide detector. The optical arrangement, the electronic layout and the atmospheric water vapour bands between 2.5 and 2.8 microns mapped with this equipment on an Easterline Angus Recorder are shown in Figs. 20, 21 and 22. The instrument can prove useful to the industry for detecting traces of water, the CO, content in a room and for continuous analysis of heavy water.

Ferrites

The development and Production Unit for Electronic Components has been running the pilot plant for ferrites for the entertainment industry on a commercial basis. The annual turnover is 18 tonnes.

It was the opinion of many that the manufacture of ferrities used in the Telecommunication Industry is so specialised that it cannot be developed in the country. The Laboratory has been able to successfully make compositions having permeability of very high order and other characteristics such as temperature co-efficient similar to those made by the foremost manufacturers abroad. Pot cores suitable for the telecommunication industry are being fabricated. (Fig. 23).

Piezo-electric Compositions

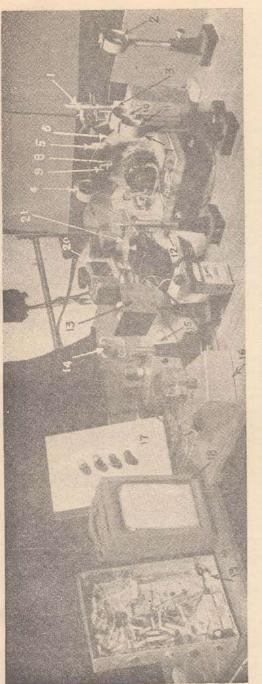
A piezo-electric composition which has good temperature stability suitable for use in IF filters has been developed and Intermediate Frequency Transformers have been made suitable for use in valve and transistor sets. Tests are now being conducted and if these prove successful it will be possible to save foreign exchange spent in importing litz wire and ferrite cores.

Thermistors

Railway Research Organization had posed a problem for development of a Thermistor having stipulated characteristics which can operate at 400°C. These have been developed successfully and plans are being prepared for making them in quantities.

High Voltage High Wattage Resistors

During the recent emergency an urgent problem was given by the Defence authorities to develop a high voltage high wattage resistor for



PARTS OF THE INFRARED SPECTROPHOTOMETER Fig. 19

Concave mirror radius of curvature 25 cms Source (g lobar) of infrared radiation Sand for keeping the sample まるではらら

oncave mirror radius of curvature 25 cms

Chopper plate of fibre carrying 32 slots and mounted on the axle of of the 1500 r.p.m. motor shown ane mirror to focus light on the entrance slit

Chopper plate containing the entrance slit just behind the filter plate 8. This plate contains a horizontal narrow slit which allows light from a tungsten lamp (24 volt) in front of the plate to fall in the figure

a vertical axis and on the photocell assembly at 22 behind the plate. Plane mirror moving about throwing light on mirror 10 F center doped NaCI filter. 00'0

Concave mirror of curvature 50 cms illuminating

10

Concave mirror of curvature 50 cms focussing The entrance slit is at the focus of mirror 10 so the image on the exit slit 12. The two mirrors and the grating 20 are in Czerny-Turner mounting. that the emerging beam is parallel

Lead sulphide assembly Exit slit

Concave mirror to focus light fro m exit slit on Preamplifier for photocell PbS cell

Preamplifier for PbS cell Phase sensitive detector

Stabilished power supply of 300 volts Esterline Angus recorder 16. 17. 19. 20. 21.

Disc to move the grating by hand and to note its rotation magnified 25 times. Grating mount

Motor to turn the grating below the table. Photocell assembly

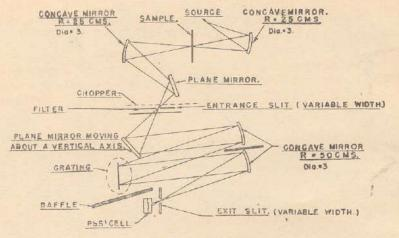


Fig. 20. Optical Layout.

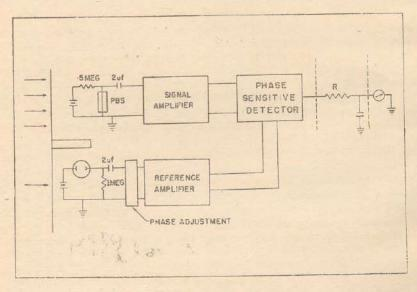


Fig. 21. Electronic Circuit.

use in a very strategic equipment. The problem was solved in a matter of few days and a number of resistors were fabricated which have been used in the strategic equipments.

3. STANDARDS

The Laboratory is the custodian of Primary and Derived standards, Research on and Maintenance of standards are being given high priority. This has been designated as one of the foremost obligations of the Laboratory to the country.

The Laboratory maintains the following Primary and Derived Standards against which Sub-Standards, Working Standards and Instruments are calibrated for the industry, and other laboratories:

Length, Mass, Time and Frequency, Area, Volume, Density, Speed, Acceleration, Force, Atmospheric. Pressure, Sound pressure (Sound Intensity), Vibration Amplitude, Mechanical Power, Viscosity.

Current, Resistance, EMF, Power, Inductance, Capacitance, (for all frequencies).

Practical Temperature Scale from—183 to all temperatures above it (Celsius Temp. Scale).

Luminous Intensity, Secondary Standards of Colour, Temperature of Luminous Intensity and Flux ranges.

4. CALIBRATION AND TESTING

Calibration of Differential Thermometers

Copper resistance thermometers have been made and calibrated in the range 0°C to 100°C. They have been used to calibrate differential (e.g., Beckmann) thermometers graduated upto 0.001 deg.

Thermometer Comparator

Improvements were made in all types of thermometers, but a comparator for temperature range 5°C to 95°C has been specially developed to do large scale testing in test houses and manufacturing centres.

Testing of Sirens

The effective range of a siren depends upon the background noise prevailling at the point of listening. Apart from the noise at the listening point, other factors determining the audibility of a siren are (a) height and location of the siren, (b) obstacles between the siren and the listening point, (c) nature and density of the built up area around the listening point

and (d) the nature of terrain between the siren and the listening point and overgrowth of trees and shrubberies on the path.

It is also found that the radiation of sound from a siren is not uniform in all directions. The complex directionality patterns of one type of machine is as shown in (Fig. 24).

This study would enable the civic security authorities to locate the sirens at proper places in important cities and towns so that the sirens could be heard by all people when the signals are given during periods of emergency.

Tests on Pandrol Clips

A pandrol clip is an elastic fastener used to hold the rail and the sleeper together on a rail track. This represents an improvement which the Indian Railways now plan to introduce over the conventional rigid fastener now in use. The pandrol clips have been found to provide better fastening for rail tracks meant for heavy duty traffic (i.e., large accelerations, high speeds and bigger loads). Such clips are being used on the British railways. It has been estimated that for heavy duty traffic the force with which the clip must hold the rail and the sleeper together (also called the toe load), is approximately 1500 lbs. The test scheme described here was devised by the National Physical Laboratory at the request of the Engineer-in-Chief, Northern Railway to measure this toe load.

The scheme envisages the introduction of two pieces of paper, one on either side, between the rail piece (6" long) and the rail seat before the clips are driven. The sleeper is fitted upside down (it can be fitted right side up also with equal facility) with suitable clamps to the movable crosshead in an 'Amsler' Universal Testing Machine. Similar clamps are fitted to the web of the rail and fixed to the fixed cross-head of the testing machine. Load is now applied which, in effect, means that the rail piece is pulled vertically from the rail seat. The load indicated at the time when it is possible to pull out the two pieces of paper is the toe load exerted by the two clips together.

Tests on Steering Wheels: Design of the Conditioning Chamber

A small scale ancilliary unit for the manufacture of steering wheels has come up near Delhi. The wheels will be supplied to vehicle manufacturers in the private and public sectors. One of the reliability tests for the wheels is the hot and cold test in which the steering wheel is taken through a temperature cycle from 175°F to -40°F to determine its resistance to cracking, breaking, warping, discolouring, etc. The conditioning chamber was designed and fabricated to condition the specimen at the lower temperature of -40°F .

5. SERVICE

The broadcast of standard frequency and time signals are carried out from the station 'ATA' located at Kalkaji, South of Delhi. The

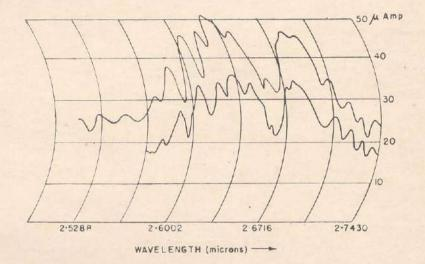


Fig. 22. Atmospheric water vapour bands between 2.52 and 2.74 microns taken with the instrument on an Esterline Angus Recorder. Two curves represent two repititions.




Fig. 23. Hard and Soft Ferrite Products used by the Electronic Industry.

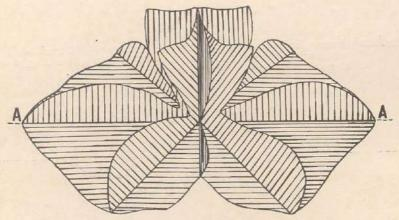


Fig. 24. Directionality Patterns of Sound Radiation from a Siren (AA-Axis of Siren).

standard carrier frequency is of ten megacycles, modulated with signal consisting of seconds pulse, minutes pulse and thousand cycles tone. An announcement is made through an automatic mechanism in morse code giving the station call sign and the time in universal pips. A voice announcement is also made to give the location and the call sign of the station and maintenance and broacast of time standards at ATA, the Indian Standard Time from a speaking clock system in conjunction with the automatic mechanism. The broadcast is carried out on all working days during 11:00 hrs to 13:00 hrs IST. The high precision required for such broadcast is achieved by the inter-comparison of the standard oscillators among themselves and by continuous recording of the beat frequency between them in a beat modulator counter. Also every day checks of the broadcast are made against similar broadcast stations established in other countries.

A.R. VERMA.

DIRECTOR

APPENDIX I

stabilized confer fleeponer is of top normalis, models, I with the documents of the conference of the

RESEARCH PROJECTS

Code No.	Project	Progress	Team	Reference*
A/R/1	Propagation of Sound Waves in Granular Media.	A comprehensive study has been carried out on the propagation of sound waves through sand and soil. Measurements on the determination of porosity, density, flow resistance, propagation constant, characteristic impedance, transmission loss, absorption and reflection coefficient, structure factor and velocity in a large number of sand and soil samples of different grain size in the frequency range 1 to 30 kc/s were analysed. The dispersion in velocity is attributed to the viscous effects of the filling fluid and the grain size of the aggregate. Transmission loss measurements show an increase with frequency according to the "mass law". Effect of grain size on transmission loss is of type T.L. $\approx 20 \log K/r$. The results can be used for estimating attenuation of sound in such media and for purposes of sound insulation.	Pancholy M & Bindal V.N.	
A/R/2	Study of Kinetics by Ultra- sonic Methods	From measurements carried out in a number of different types of chemically reactive systems of non-biological origin, the activation energy and enthalpy changes have been calculated and the data obtained by this	Pancholy M. & Saxena T.K. & Singal S.P	6 & 8

^{*}References are to Appendix XI.

method correlated with those from other methods. Ionisation ' of indicator phenophthalein and dimirisation reactions have been studied and measurements have also been made in enzyme systems. enzyme urease, ultrasonic relaxation was observed and rate of formation of enzyme complex was studied. The results show that using ultrasonic technique kinetics of fast chemical reactions can be studied and physico-chemical constants such as the rate of reaction, volume change, activation, energy, heat of reaction and equilibrium constant can be determined.

A/R/3 Response of Loudspeakers to warble Tones

Measurements have been made on several loudspeakers of different qualities. Overall frequency response, frequency response in a limited region and transient response has been taken. Damping coefficients have also been measured. The results show that amplitude modulation occurs in regions where the frequency response changes rapidly.

Chhapgar A.F. Pancholy M. Sharwan Kumar

A/R/4 Absorption of Sound by Indigenous Wedge Structures. In a 16"×16" impedance duct, samples of foamed polyurethene were measured to determine optimum dimensions of base depth, overall length and air gap. Other materials examined were foamed polyurethene shreds, mineral wool and fibre glass enclosed in wire mesh cages. Fibre glass with a density of 9 lb./c. ft. packed in a cage of 100 cm.

Code No.	Project	Progress	Project Team	Reference		
		length and 20 cm. base depth, coupled with a resonator in the base, is found to give an absorption of 99% at 105 c/s.				
A/R/5	Phyical Aspects of Architec- tural Acoustics.	Field measurements on two more halls have been taken and the data analysed. Model studies on two halls which had been measured earlier were completed as regards sound distribution. For this purpose, a logarithmic amplifier has been assembled.	Pancholy M Chhapgar & Davinder Singh			
A/R/6	Noise Survey	A noise survey of Calcutta city, including day - time traffic noise, night - time noise, noise due to offensive trades, etc., has been completed and results are being analysed. Equipment for measurement of noise given out by individual automobiles has been standardised and some pilot observations undertaken.	Pancholy M Chhapgar A and Singal S.P.			
A/R/7	Study of Steels by Ultrasonics	Equipment required for measurements on ultrasonic velocity and absorption in different varieties of indigenous steel samples subjected to different heat treatments has been designed and assembled. These include pulsed radio frequency generators in the range 4 to 44 Mc/s, positive and negative pulse outputs of duration 0.5 μ sec. to a few m. sec. and repitition of one in 0.3 sec. to 100000 sec., necessary regulated power supplies, radio frequency receivers and demodulators, mixer units and matching	Sharwan Kumar.	И.		

Code No.	Project	Progress	Project Team	Reference

circuits and ancillary equipment like furnace upto 800°C., crystal holders and cooling unit.

AC/R/1 Use of Cinnamic Acid Derivatives in Inorganic Analysis.

Cinnamic acid alone has been used for the precipitation of titanium and estimation therefrom by ignition. In an extended investigation from this laboratory methoxy, hydroxy and nitroderivative of cinnamic acid have been used as precipitants for thorium. The same has now been extended to Titanium Zirconium, and Uranium (vi).

Gupta, P.K. Verma M.R. and Agarwal K.C.

pH conditions for the complete precipitation of these ions have been worked out. Precipitation in each case is effected at pH value lower than with the conventional reagents, thus making it possible to affect the separations of the aforementioned ions from Cobalt, Zinc, Copper, Rare earths and Iron etc.,

This has application in the analysis of certain types of alloys in which titanium is present in small quantities.

AC/R/2 Nitroso Derivatives of Substituted Diaryl Amines.

Nitroso diphenylamine has been used as a colorimetric reagent for palladium.

The method is not applicable to larger quantities of palladium, as a flocculent material starts separating out at higher concentration of the metal.

Gupta P.K. and Verma M.R.

Code No.	Project	Progress	Project Team	Reference
-------------	---------	----------	-----------------	-----------

Sulphonic derivatives are generally water soluble. In order to test this, nitroso derivative of diphenylaminesulphonic acid was prepared.

As a first step, absorption spectra of this palladium salt at various pH values were plotted and optimum conditions for this estimation of palladium worked out. Preliminary experiments indicated that by using the above reagent, larger quantities of palladium can be estimated.

Nitroso derivative Phenyl B- naphthyl amine have also been prepared; a preliminary study of its possible use as the reagent for palladium has also been carried out.

AC/R/3 Estimation of Phenyl β-naph-

Above compound (PBNA for short) is an important antioxidant used in rubber thylamine, compounding. In the conventional procedures its estimation is carried out by measuring the absorption of its solution at 310 m μ .

> Coloured product, however, is obtained by condensing this with diazotised derivative of nitroaniline, sulphanilic acid or other amine sulphonic acids. Absorption spectra of these have been taken and optimum conditions for the estimation of PBNA worked out.

A paper on this subject was presented at the annual

Guppta P.K. and Verma M.R.

Code No.	Project	Progress	Project Team	Reference
		meeting of Rubber Research Association held in Delhi.		
AC/R/4	Layer Chromato- graphy of Dyes used in Tablets	collected and their chroma- tographic behaviour on silica gel coated glass was	Rai J. and Verma M.R.	AC: 1
		Ink blue showed several spots showing that the dye normally available contains several isomers.		
		This method was applied to the identification of dyes present in commercially marketted inks. Of the 20 samples of the inks examined dyes used in 19 of these could be identified.		
		Several speciality inks particulary imported re- corder inks were analysed and the dye used in these was identified.		
AC/R/5	ganic ions Part	Several metal ions, particullarly, copper, zinc, cadmium, nickel and cobalt form metal complexes which thiocyanate, In the presence of Pyridine, these became soluble in organic solvents due to a formation of Me (SCN) nPym.	Rai J. and Verma M.R.	AC: 2

Chromatographic behaviour of the above mentioned

ions has been studied on silica gel coated glass plate using several eluents. Gener-

Identific-

ation of Co, Ni, Cu, Zn and Cd.

Code No.	Project	Progress	Project Team	Reference
		al composition of eluents was alkalithiocyanate alcohol-tetra-methylamonium hydroxide and pyridine α-picoline/methyl ethyl ketone etc. Well defined spots are obtained. This technique can be extended to the separation of the above ions from a mixture		
AC/R/6	ometric Determination of Thorium and Chromium in the presence of	Methods have been developed for the estimation of thorium and chromium from a mixture by complexometric titration. The reaction between thorium and a typical complexone is instantaneous while that between chromium and complexone is slow, and can be completed only on boiling. The former complex is colourless and latter is highly coloured and has an absorption band at 540mp.	Amar V.K. Agarwal K.C and Verma M.R.	
		A combination of volumetric & spectrophotometric method has been used for the estimation of these two metal ions in the presence of one another. This has applicatication in the analysis of thorium-chromium alloys, the available method of analysis for which is very complicated. Paper is ready for public-		
AC/R/7	Studies on Metal- oxalate Complexes Part I.	ation. Copper, nickel and iron form with oxalate ions respectively blue, green and yellow complexes, each one of these is stable over a fair	(Mrs.) Padma Narayan and Bhuchar V.	

Code No.	Project	Progress	Project Team	Reference
	Wire Method.	high purity (99·9999%) are required for precisely realising the Gold Point of the IPTS. These were not available. The wire method for this purpose which is ordinarily considered to have a reproducibility of 1 deg, has been improvised to give a reproducibility of 0·1 deg. at 1063°C.	and Kukerja H.	R.
H/R/2	Time of Response of Oral Type/- Rectal Type Cli- nical Thermo- meters.	As a result of this research the ISI has adopted a response time of 7.5 s to 8 s during 1964-65. Mathematical analysis showed that the wall of thermometer bulb can probably be thickened several fold without appreciably increasing the time of response. The work has been sent for publication. Investigations on rectal type clinical Thermometers show that similar considerations hold good in this case also.	Bansal T.D. Sastry K.S. Sharma M., and Tolani M.I	М.
H/R/3	Copper Resistance Thermo- meters.	Resistance thermometers using enamelled copper wire were made and calibrated. They were found suitable for measuring temperature differentials in the 0°C to 100°C range. They have been utilised for calibrating Glass Type Differential Thermometers (Beckmann) graduated to 0.01 deg. The work showed that they can be safely used for even least counts of 0.001 deg.	Bansal T.D. and Wasan V.P.	
H/R/4	Radial Flow	It is well known that the usual methods of determin-	Bansal T.D. Sastry K.S.	

mal Conducti vity of Blocks of Large Aggregates.

Method of ing thermal conductivity Determin- cannot be used for cement ing Ther- concretes which are used in Engineering, because the aggregates are very large. This determination has been done abroad after making the actual structures or by using semi-arbitrary indirect methods using complicated equipments. These methods again put limit-ations on size of aggregates.

> The steady state radial flow method of finding conductivity, using guard cylinders, has been developed to a stage where it could be precisely used for concretes having aggregates of any size. The reproducibility is of the order of 1 to 2% and accuracy of 5%. method does not involve any special equipment and can be applied to test blocks so that the results can be used for design of large masonary structures much before actual construction.

> The effect of age of concrete on the k-value has also been studied in a particular type of heavy concrete.

The work has been utilised by the Rajasthan Atomic Power Project.

H/R/5

Bulk Density of Indian Mineral Wools.

Density of an insulating fluffy material under specified load is known as Bulk Density in Insulation Engineering Practice. property was determined, according to a method proposed by ISI, for 8 types of

Wasan V.P. Kukreja H.R.

Code No.	Project	Progress	Project Team	Reference
		mineral wools (i.e. glass wool, slag wool, rock wool) at 10 different loads using 15 samples in each case. This involved 1200 determinations.		
		The results were analysed statistically and suitable values of this property for different materials were suggested to ISI.		
		The results have been adopted by ISI in two specifications, at the Jan. 1966 meeting.		
IP/R/1	Particle size distri- bution and permea- bility studies.			
IP/R/1.1	Battery Separators	Efficiency of a battery separator is better if the calculated resistance is low and if the product of porosity function and surface area is high. It has also been found that separators of high porosity are better, but the porosity should not be due to closed pores since closed pores cause an increase in resistance. There is an optimum pore size distribution which gives better performance.	John P.T.	IP: 3

Powders for Battery

IP/R/1.2 P.V.C. Particle size distribution John P.T. of industrial PVC powders have been determined. A successful method of sinter-Separators ing the PVC powders has

Code No.	Project	Progress	Project Team	Reference
		been developed, which enabled open porosity to be equal to the theoretical porosity.		
IP/R/1.;	Adsorption studies.	Adsorption of water vap- our, CCl ₄ , oil. etc. by carb- on brushes, battery separ- ators, timber, etc. was determined. Two papers have been published. A,B. E.T. apparatus is being set up.	John P.Ts	IP: 4 & 5
IP/R/2	Study of Rheolo- gical Properlies.	The parallel plate method of determining rubberlike mo- dulus and relaxation time for shell and core mixes has been completed.	Chari S.S.	
LT/R/1	Thin Metallic Rods at	A cryostat has been fabricated to measure torsional and Young's modulii of thin metallic rods at liquid air temperatures. Preliminary measurements are being made to check the cryostat. This work is based on the methods developed earlier. Jr. of Sc. Inst., 39, 145 (1962) ibid 41, 662 (1964).	Baveja K.D	
LT/R/2	Specific Heat Measure- ment of Alloys and Magnetic Materials	The main cryostat along with its components was constructed and tested. To improve the accuracy of measurements a feed-back type d.c. galvanometer amplifier has been put to use. The whole apparatus has been under trial runs. The arrangement for automatic switching on and off the electric heating current has been designed. In order to prepare specimens of metals and alloys for the specific heat measurements, a high	Dhillon J.S and Sharma R.G	

Code No.	Project	Progress	Project Team	Reference
		vacuum furnace was designed and fabricated. The high vacuum system is at present under test.		
LT/R/3	De Haasvan Alphen Effect in Dilute Bismuth Alloys.	Most of the parts of the cryostat were made and assembled.	Dhillon J.S. and Reddy Y.S.	
LT/R/4	Theoretical Study of Fermi Surfaces of Metals and Alloys.	The Green's function method of band structure was studied in detail. The phase shifts needed in this method were obtained for copper and their variation for the Hartree Fock Slater and Wakoh potentials was studied.	Sundaram R	
LT/R/5	Electrical and Ther- mal Con- ductivities of Dilute Magnetic Alloys.	alloys were analysed and a possible explanation of the	Chari M.S.R and Shankara- natatajan N.	LT:I
OPT/R/1	Colori- metric Studies.	The comparative study of difference matching functions in use for spectrophotometric evalution of colour has been completed.	Das S.R.	OPT:1
OPT/R ₁ 2	Discharge	The residual intensities of spectral lines in high pressure mercury lamps	Das S.R. Dandawate V.D.	OPT: 2, 3 & 4

Code No.	Project	Progress	Project Team	Reference		
		have been studied and correlated with the excitation potentials of the respective lines. An apparatus has been set up for the probe measurement of the collision phenomenon in gaseous discharges, under controlled conditions.				
OPT/R/3	Signal Colour Reco- gnition.	Data on signal colour recognition have been collected and analysed for the purpose of specifying the limiting boundaries of signal colours under Indian conditions.	Das S.R. Partha- S. sarathi Manamohan B.	OPT: 5		
OPT/R/4	Daylight Studies.	The spectral distribution of north skylight in Delhi has been measured under varied conditions over a period of one year. Part of the data has been analysed and fitted to the normalising factors proposed by others, to evaluate the typical daylight distribution for Delhi.	Das S.R. Sastri P.V.D Manamohna B.			
OPT/R/5	Irradia- nce Dis- tribution in Fringes of Super- position.	Theoretical calculations have been made on the effect of coupling between the etalons on interference fringes of superposition for dielectric as well as metal mirrors and experimental measurements have been started.	Sen D. Pumtam- bekar P.N.	OPT: 7		
OPT/R/6	Study of Excit- ation Condi- tions in Spectro- scopic Sources.	A detailed study has been made of the transition probabilities, oscillator strengths and electron transition moments in different sources for molecules like N ₂ , CO, A, O, CN, NS and OH, which have astrophysical and aeronomical interest.	Joshi K.C. (Sastri P.V.I Parthasarath S.).		

metal National Control						
Code No.	Project	Progress	Project Team	Reference		
OPT/R/	7 Optical Properties of Thin Films.	The work on colorimetric properties of thin metal and dielectric films has been completed. An apparatus has been set up and work started for the measurement of spectral reflectance of thin films at normal incidence for the determination of n and k values. A method has been developed for the preparation of thin films without substrate.	Singh R.G. Shanta Mrs. Bai M Mrs. Marw R.	to 18		
RPU/ R/1	Ionos- pheric True Heights	IQSY project IARIIBM computer 1620 is being regularly used for the reduction of the ionograms to true height profiles.	Saha A.K. Mahajan K			
RPU/ R/2	Use of Satellite Drag Observations for the Atmospheric Density Determinations.	A new atmospheric model for solar minimum conditions has been developed and is being published in the Journal of Atmospheric Sciences, USA.	Mitra A.P. Bhatnagar 'Saha A.K.	V.P.		
RPU/ R/3	Satellite Studies of the Outer Ionos- phere.	Regular trackings of satellite S-66 and BE.C being made under IQSY and COSPAR cooperative programmes. Results were presented at the Second International Symposium on Radio Astronomical and Satellite Studies of the Atmosphere held at Boston U.S.A, in October, 1965.		RPU: 10 and 11		
RPU ₁ R/4	Rocket Sounding of the Ionos- phere.	Prototype payload of a new experiment conceived by Somayajulu and Mitra was constructed by Somayajulu at Goddard and has been kept at Goddard Space Flight	Somaya- julu Y.V. Rao M.N.M	l.		

Code No.	Project	Progress	Project Team	[Reference
		Centre, NASA for integrated flight from Wallops Island, USA. Two more playloads are being built for flights from Thumba. Concept of new experiment presented at the Second International Conference on Aeronomy, Illinois, USA in Sept:, 1965.		
RPU/ R/5	Ionos- peric Effects of Nuclear Explo- sions.	All recorded explosion effects have been analysed. Results published in RPU Report Nos. 18 and 20 being published in Ind. Jour Appl. Phys. The project is completed.	Saha A.K. Mitra A.P. Mahajan K.K. Mitra N.R.	
RPU/ R/6	Multi Fre- quency Rio- meters.	IQSY Project. All 3 Riometers are working well. A new multifrequency analysis technique has been developed and presented at Second International Symposium on Radio Astronomical and Satellite Studies of the atmosphere at Boston, USA in Oct.'65.	Somay- julu Y.V. Mitra A.P. Srivastava R.N. Ranganatha T.N.	n
RPU/ R/7	Solar Rio- meter.	IQSY project. Working well and regular observations of solar radio flux are available. Equipment was calibrated with a horn built in NPL in January, 1966.	Rao M.N. Mukerjee A.K.	RPU: 12
RPU/ R/8	Equato- torial Ionos- phere.	Plasma Diffusion in the ionosphere was studied and the results are published in the Journal of Atmospheric and Terrestrial Physics U.K. A new work on close relationship between exospheric tempratures and F region ionization has been completed.	Chandra S. Narasinga Rao B.C. Rangswamy S.	
RPU/ R/9	Physics of the D region:	An entirely new and com- prehensive approach to ion kinetics has been made. This	Mitra A.P. Somaya- julu Y.V.	

Code No.	Project	Progress	Project Team	Reference
-------------	---------	----------	-----------------	-----------

is considered to be a major Srivastava R.N. break through.

RPU/ Studdy of R/10 F layer Effects with Doppler Fading Technique. A. PL-480 project.

Equipment is working well Mitra A.P. at Calcutta. Two flare events Saha A.K. were recorded.

Subramaniyam C.V.

SSP/ Purifica-R/I Process

rials.

Experimental set up to grow Parashar D.C. tion, Dop crystals has been improved Sootha G.D. ing and and larger crystals of better Narendra quality have been obtained. ing Solid Equipment for cutting wafers Mahadevan Mate- of crystals and polishing them has now been set up and is working satisfactorily.

Kumar J. Singh C.P. Sharda G.D. Seth G.L.

SSP/ Study of High R/2 Temperature, Properties of Metals

The measurements of the conductivity are made in the temperature range 1200°K to to 1400°K by the self heat- Narendra ing' method (Worthing and Kumar Holliday 1948, Krishnan and and Jain 1954). Possible sources of error in the method are discussed and methods to improve the accuracy are suggested. The results show a large discrepancy with the values reported by Angell (1911). However in the lower temperature range, Angell's results do not agree with the measurements of Schofield (1925) and others. The results obtained agree with measurements of Schofield and others below 1200°K extrapolated to higher tempratures.

Goel T.C. Jain S.C. Verma N.S. Colour Centres in crystals Ionic Crystals

SSP/R/3 Study of (a) Electronic Conduction in Jain S.C. Additivity Coloured KCI

> Measurements of the electrical conductivity of additively coloured crystals heated in dark are made for temperature ranges between 100° to 500°C. It is found that the ratio of the conductivity of the coloured crystal to the conductivity of the normal crystal remains practically 1 upto about 300°C. Above 300°C the ratio increases. It attains a maximum value much larger than unity between 400°-450°C and then decreases at higher tempera-Contribution to the tures. electrical conductivity by the ionized F centres is found to be negligible in this temperature range. An intimate correlation is found between this increase in the ratio and the metallic colloid absorption band peaking at 7300A. The results are interpreted in terms of electronic conductivity due to thermionic emission from the colloid particles into the conduction band of the KCI crystals. The observed temperature variation of the electronic conductivity yields of value of 0.32 eV for the electron affinity of KCI crystals. The temperature at which the maximum of o occurs vary from 400° to 450°C when the excess metal concentration in the crystal changes from 3.8×10^{17} per cm³ to 1.0×10^{18} The per cm3. observed variation of the peak position on the excess metal concentration supports the view that

Mehendru P.C. Parashar D.C. Sootha G.D. Mahadevan J Jain R.K.

heterogenous equilibrium exists between the F centres and the colloids, and yields a value of 0.8 eV for the energy of formation of an F center from the colloid center.

Code

No.

Project

(b) Ionic conductivity of Cobalt-activated sodium chloride crystals

The results of ionic conductivity measurements sodium chloride crystals doped with cobalt are obtained in the impurity range. the same temperature and concentration of the impurity, σ the conductivity is higher for the cobalt than for the nickel impurity. Unlike in the case of nickel-doped crysstals, the value of o for cobaltdoped crystals does not show any decrease for even larger concentrations of cobalt impurity. The energy of association for cobalt ion with positive ion vacancy is found to be 0.3 eV., a value close to that obtained for the nickel impurity.

(c) Evidence of Different Types of F centers from Thermoluminescence Studies in X-irradiated Alkali Halides I Highly Pure KCI crystals

Two thermoluminescence peaks are observed at 135 and 190°C in highly pure KCI crystals (divalent impurity concentration ≤ 1 ppm) x-irradiated at room temperature and heated at 40°C per min. Utmost care was taken to avoid exposure of the crystals to light and

Code

No.

equilibrium heterogenous exists between the F centres and the colloids, and yields a value of 0.8 eV for the energy of formation of an F center from the colloid center.

(b) Ionic conductivity of Cobalt-activated sodium chloride crystals

The results of ionic conductivity measurements sodium chloride crystals doped with cobalt are obtained in the impurity range. For the same temperature and concentration of the impurity, o the conductivity is higher for the cobalt than for the nickel impurity. Unlike in the case of nickel-doped crysstals, the value of o for cobaltdoped crystals does not show any decrease for even larger concentrations of cobalt impurity. The energy of association for cobalt ion with positive ion vacancy is found to be 0.3 eV., a value close to that obtained for the nickel impurity.

(c) Evidence of Different Types of F centers from Thermoluminescence Studies in X-irradiated Alkali Halides I Highly Pure KCI crystals

thermoluminescence peaks are observed at 135 and 190°C in highly pure KCI crystals (divalent impurity concentration < 1 ppm) x-irradiated at room temperature and heated at 40°C per min. Utmost care was taken to avoid exposure of the crystals to light and

the concentration of M and other aggregate centers remained negligible in these experiments. The growths of the area &, and &, under the first and the second peaks with the time of x-irradiation, are found to obey the equations given by Mitchell, Wiegand, and Smoluchowski for the growth of the concentration f_i and f_g of the first stage and the second stage F centers, respectively. From this result and from the observation that the ratio $\delta_i/f_i = \delta_a/f_a$ remains constant in a variety of crystals (irradiated for different times or with different X-ray intensities, quenched, slowly cooled or partially bleached), it is concluded that all the thermoluminescence is due to F centers and that the 135° and 190°C peaks correspond separately to the bleaching of the first stage and the second stage F centers, respectively. The values of the parameters in the equations given by Mitchell et al., are derived from the observed growths of δ_i and δ_g and are found to be in agreement with the values obtained by Mitchell et al. The reduction in the area under the thermoluminescence curve on partial optical or thermal bleaching is found to be proportional to the reduction in the F center density. However, optica bleaching reduces both thermoluminescence peaks, whereas thermal bleaching upto about 100°C reduces mainly the first peak. It is found that complete thermal bleaching does not destroy

Code

No.

all the vacancies generated during the irradiation but disperses some of them more uniformly. Both thermoluminescence peaks are found to correspond to a first order process; therefore, it is concluded that the retrapping of the electrons released from the F centers is negligible. The activation energies of the two peaks are 1.05-0.05 and 1.15-0.05 eV, respectively. This indicates that thermal bleaching of the second stage F centers at higher temperatures is not due to the retrapping of the electrons by anion vacancies, as concluded by some earlier workers, but to differences in the energies of thermal ionization of the two types of F centers. Possible mechanisms which can give rise to differences in thermal ionization energies are tentatively suggested. These rerults are not inconsistent with the view that the first stage F centers are formed by the vacancies present in the crystal prior to irradiation and are distributed uniformly in the crystal, and that the second stage F centers are formed by the vacancies generated in the crystal during the irradiation process, perhaps near a defect, and are present in small regions of high local concent-Result of prelimirations. nary experiments indicate that the calcium impurity introduces a new thermoluminescence peak at 85°C, enhances the 135°C peak, and suppresses considerably the 190°C peak. Deformation introduces an additional peak

Code No.	Project	Progress	Project Team
		at 270°C and reduces the rate of growth of the second peak at 190°C. The parameter 'a' defining the observed rate of generation of new vacancies varies approximately as the square of the intensity of x-irradiation in agreement with the observation of Mitchell et al. and the more recent observation of Abramson and Caspari.	
SSP/R/4	Study of Optical Electrical and other Properiies of Thin Films	Electrical conductivity of thin vanadium and titanium films has been measured under different experimental conditions. The optical re- flection measurements are being made and the results are being consolidated to evaluate the structure of thin films.	Jain S.C. Jain V.K. Devindra Singh Ramesh Chander
SSP/R/5	Physical Properties of and Ir- radiation Effect on Ionic Cry- stals and Semi-con- ductors	Measurement of electrical conductivity of 4 LiF crystals (3 pure crystals of different origins and one doped with 0.01 mole % of Ti) has been obtained. The results suggest that Ti is present as a doubly positively charged ion in LiF. The following energy values are derived: 2.74 eV for the energy of formation of a separated pair of Schottky vacancies, 0.70 eV for the energy of activation for the migration of a cation vacancy and 0.48 eV for the energy of activation for the migration of a cation vacancy and 0.48 eV for the energy of association of Ti with a cation vacancy.	Jain S.C. Jain V.K. Kishan Lal

SSP/R/6 Ultrasonic A timing unit to interpolate-Attenua- time-delay between quartz tion, In- controlled time markers 3μ

Reference

ternal Friction and p Elastic Constants of Metal and Alloy Crystals

ternal Fri- sec. apart was fabricated and ction and performance tests were con-Elastic ducted.

of Metal A liquid-air-liquid-nitrogen and Alloy Crystals cryostat for ultrasonic attenuation and elastic constant measurements at these temperatures was modified and performance studies are being continued.

A liquid-air, liquid-nitrogencryostat for internal friction and elastic constants (at low frequencies) measurements was designed, fabricated and modified and is under test.

The work on the following theoretical aspects was continued.

- (i) Electronic contributions to the temperature variations of elastic constant of normal metals of hexagonal crystal symmetry.
- (ii) Electronic contribution to the temperature variation of elastic constant of superconducting metals having hexagonal crystal symmetry.
- (iii) Electronic contributions to the thermal expansion coefficients of metals having hexagonal crystal symmetry.
- (iv) Thermo-elastic internal friction in metal having hexagonal crystal symmetry.

Code No.	Project	Progress	Project Team	Reference
		(v) Thermal stress distri- bution in metallic solids with hexagonal crystal symmetry.		
TP/R/1	Dynamics of the Y (1815 MeV)-05 KN Reso- nance.	MeV has been established by an exact N/D calculation with spin parity assignment	Aggarwal B.C.	TP: 7
TP/R/1	Analysis of KN Scattering by Exact N/D Method.	Phase shifts in satisfactory agreement with the experimental results have been obtained on the basis of a single particle exchange model. The Fermi Yang ambiguity has been removed.	Aggarwal S.C.	TP:13
TP/R/3	Scattering in Broken SU (3).	Some new sum rules have been obtained on the basis of broken SU (3) models.	Gupta S.N. Pande L.K.	TP:1
TP/R/4	T-violation and Elec- tromagne- tic Inte- ractions.	It has been been shown that a violation of time re- versal invariance through electromagnetic interactions can be observed by the study of Compton scattering.	Gyan Mohan Pande L.K. Mani H.S.	TP :6
TP/R/5	Bootstrap Possibili- ties of 70-plet of SU(6)	The possibility of bootstrap of a 70-plet in an SU (6) invariant static model has been established.	Gyan Mohan Pande L.K. Mani H.S.	TP: 12
TP/R/6	SU (n) Crossing Matrices. (in col- labora- tion with T.I.F·R) Bombay.	A general method is evolved for obtaining any crossing matrices in an SU (n) symmetry.	Gyan Mohaa Pande L·K. Mani H.S. Virender Singh (TIFR)	TP:10
TP/R/7		The dispersion relations and damping coefficient for Hydromagnetic waves in a collision-	Bimla Booti	TP:8

magnetic Waves.

less plasma are obtained by using the semi-phenomenological model of Winterberg which is modified to include the effects of Hall current. It is shown that the dispersion relation, for the case when the wave propagation is perpendicular to the direction of external uniform magnetic field, is unaffected by the Hall current. However, for the case when the wave propagation is parallel to the magnetic field, the Hall current modifies the expressions for the characteristic frequency and for the Landau damping of the Alfven Waves. It in fact decreases the damping coefficient. In the latter case, besides the Alfven mode there exists another mode but this is damped much more strongly.

TP/R/8 Collisional Damping of Transverse Plasma Oscillations.

The effect of Coulomb collisions on the transverse electron oscillations in a fully ionised hot plasma is studied by means of the Fokker-Plank equation. The damping coefficient for the electron-ion collisions ri. It turns out to be much greater than the one for the electron-electron collisions ak.

Bimla Booti TP: 5 Jain T.K.

TP/R/9 Effect of Coulomb on Contra Plasmas (in collaboration Univer-

sity

The instability of contrastreaming plasma is investiga-Collisions ted taking into account the Coulomb Collisions via the Fokker-Plank co-efficients in Streaming the Boltzmann equation. The dispersion relation is obtained on the assumption that the Coulomb collisions with Delhi are weak and solved on the additional phase velocity of the wave is much larger than

Bimla Booti TP: 9 Trehan (D. Univ.) S.K.

the mean thermal velocity particles. It is found that while the temperature has the effect of increasing the maximum wave number rX. (which for a cold plasma is equal to (2)} in units of W,/U, where W, is the electron plasma frequency and U is the streaming velocity below which electron plasma is unstable, the collisions have no effect on this wave number. However, the growth rate of maximum instablity decreases (compared to its value for a cold plasma) on taking into account the thermal motions but increases when the collisions are taken into account.

TP/ Axial Vector R/10 Coupling Constant zation

The renormalization of the axial vector coupling constant in decay has been computed in terms of the off-Renormali- mass-shell pion nucleon vertex. The computed number in 8-decay, agrees with the experimental results.

Gyan Mohan TP: 15 Mani H.S. Pande L.K.

XR/ X-ray Studies R/1 of Bismuth Sulpho-Tellurides.

The crystal structures of phases increasingly rich in sulphur from Bi, STe, toBi, S3 are to be investigated. A composition (rich in Te) Bi₈S, Te₁₂ has been tried as well as one with composition Bi₈ S₅ Te₇. The latter has given an X-ray pattern very similar to tetradymite, Bi_oSTe_o, which is rhomobohedral, space group R 3m. Single cryrtal rotation as well as a-axis zero level photogra phs have shown that Bis S. Te, is a single phase composition. Accurate cell dimensions are being determined.

Ali S.Z. Kundra K.D.

Composition Bi SaTe12 gave two phases, one isomorphous with Bi, STe, and the other Te. Heating the composition mixture at 1000°C in sealed, evacuated fused silica capsules, quenching, and further heating to about 1100°C again yielded the same results.

High and XR/ R(2 Lowture

Tempera-Phase Transformations in Semi-Crytals.

Bi₂ Se Te₂ a soft silvery material and of special technical interest in thermo-elec. tric devices, has been studied. by the X-ray powder method in a unican high temperature excessivelycamera. An ground powder was annealed Conductor in vacuum at about 470°C and X-ray photographs at room temperature to about 450°C were taken at successively higher temperatures. expansion along the ao and co axes was found to be nonuniform, with an arrest in the range 250-300°C. A room photograph temperature taken after the above series showed that the lattice parameters, had changed from the original values. Various periods of annealing failed to give constant a and c, values at room temperature, and the high angle lines did not give well-resolved doublets. Another sample of the same composition but without excessive cold-work damage was annea-575°C led at about vacuum and this yielded a much better pattern with sharp and well resolved high angle doublets. Lattice parameters, determined by Straumanis technique and Cohen's least square method are;

Ali S.Z.

Kundra K.D.

Code No.

Project

Progress

Project Team

Reference

 $a_0 = 4.303$.0003°A ·002°A $c_0 = 29.996$

This specimen has been studied at successively higher temperatures upto 525°C. The expansion along both the axes has again shown an arrest in temperature range slightly higher than the coldworked sample.

DNPL/R/1 Growing Single and other Semi-

Con-

The related equipment was completely designed Crystals and fabricated in N.P.L. A of Ger- vacuum of the order of manium 10-6mm. of mercury and a temperature of 1000°c was achieved in the apparatus, necessary to grow crystals of Ge. The crystal ductors. could not be grown so far, for want of suitable material of required purity. However, recently the instrument has been modified and the same is now used for deposition of thin films of metals and dielectrics. The preparation of thin film interference filters is undertaken and this work

is in progress.

Shah V.V.

DNPL/R/2 Growing Single Crystals

A vacuum system was designed and fabricated for use in the study of single crystals. This can be used as a vacuum deposition and vacuum sputtering unit with an arrangement for introducing a gaseous atmos-It also has a device phere. for cleaving crystals vacuum. Experiments are being carried on with the help of this apparatus on crystal made in the laboratory using the apparatus for crystal growth. This

Ved Prakash crystal growing apparatus was fabricated last year and demands some refinements to be made. These changes are now being incorporated in it. Work is in progress on the study of dislocation in single crystals using etch pit technique.

DNPL/R/3 Study of Polytypism of Silicon

'A' axis normal beam Weissenberg photographs for zero layer and equi-inclination photographs first, second, third Carbide fourth layers were taken for 6H polytype of silicon by integrating carbide The Weissenberg camera. three dimensional intensity data were collected micro-photometer taking traces of individual spots and integrating their values with the help of intensity scale. These values were corrected for Lorentzpolarization factor and temperature factor.

The calculations for the refinement of the atomic parameters and electron densities are under progress by three dimensional Fourier synthesis. It is proposed to study the electron density distribution in the above crystal with special reference to the effect of chemical bonds over electron densities.

DNPL/R/4 Study of Structure of s Monolayers of l Straight

Study of Several straight chain Strucorganic compounds e.g., ture of stearic, palmitic, behenic Monola- and margaric acid and yers of branched chain fatty acids Straight were prepared as manolaand yers by Langanuin Blodgett

Govind Singh

Srivastava, R.K.

Code No.	Project	Progress	Project Team	Reference
No.	1 roject	Frogress	Team	Kejerence

Branched Chain Fatty Acids.

method. Monolayer thickness was measured by multiple beam interferomctry in the case of stearic and palmitic acids. Preparation of multilavers of some branched chain fatty acids under progress. detailed study of the structure of the above monolavers by electron microscopy and electron diffraction methods is to be undertaken in the future course of work.

DNPL/R/5 Study of Preparation of Macro-Electro- activated Strontium-Sulphilumine- de phosphors activated with scence Sodium Sulphate was tried of Phos- without success. phors.

Bhawalkar

Calcium and Zinc sulphide phosphors activated with copper have been successfully prepared. They are now being tried for electroluminescence. An electroluminescence cell has been prepared and various methods of getting electroluminescence are being tried.

Crvs-

tals.

DNPL/R₁₆ Study of Replicas of the silicon Surface carbide crystal have been features successfully prepared by of Sili- three different techniques. After shadow-casting Carbide order to improve contrast) the prepared replicas are under observation in Electron Microscope, in order to study the surface features of the crystal. In this way replicas of the several different crystals of silicon

Bhalla A.S.

carbide have been prepared for study.

Due to the poor resolving power of the present Electron Microscope, (in transmission), good results could not be obtained. Thus it is proposed to continue the above study with the Philips EMZ-OO Electron Microscope, which is awaited.

DNPL/R/7 Transmission
Studies
on Silicon Carbide
Crystal

The experimental set up for the measurement of the optical absorption in visible region was modified. con Car- set up was extended to study the absorption in the Ultra violet region. The photomultiphier tube used to study the intensity was showing a continuous decay in the intensity with time. The possible reasons for this decay were explored and overcome by changing the Mercury lamp with the 6 volt continuous lamp. The voltage of the source battery was kept uniform. The percentage transmission of 5400 A through Silicon Carbide crystal was determined. The effort is being made to measure the Absorption Coefficient value and there by to calculate the euergy gap value of 6H Silicon carbide Polytype.

Verma S.P.

DNPL/R/8 High Pressure Studies on Bismuth

High The high pressure assem-Pressure bly was designed and fabric-Studies ated The pressure was on generated in a specially des-Bismuth. igned high pressure chamber by advancing two anvils on its either side through pyrophyllite gaskets. As the Kapoor Y.M. and Joginder Singh

pressure losses were more 60%, pyrophyllite than gaskets were replaced by polyethylene and teflon gaskets. The pressure so generated was measured by studying the phase transition in bismuth metal which shows a sharp change in its electrical resistance at 25 Kb. as BiI-BiII. electrical resistance of bismuth metal was studied upto 35 Kb. This limitation of 35 Kb. has been due to the material available for the fabrication of chamber and the anvils. The high pressure chamber was found to shatter above this pressure. We hope that with the use of chamber and anvils made of Tungsten Carbide it will be possible to generate pressure as high as 100 Kb.

DNPL/R/9 Study of Single Crystal Films of Noble Metals

The proposed work is to measure Hall effect (including Hall mobility Films of carrier concentration) and to make topological study of magneto resistance in epitaxial grown single crystal films of noble metals at high magnetic field (N30KG) and low temperature (specifically at 4°K). To this end an apparatus has been set up initially to study the phenomena at room and liquid nitrogen temperatures with field values upto 15000 gauss. The nature of films (Ag) has been investigated (epitaxy) through electron diffraction patterns. A special device is under coustruction to cleave substrate

Chatterjee H.K.

under vacuum and to obtain oriented films applying electric field inside the coating unit chamber. The above study is supposed to throw light for investigating Fermi surface inside metal and to compare it with its proposed bulk model.

Aerosol RC/R/1 ments.

Measurements made at Measure- Delhi, Agra and Jaipur have shown that the content of particulate matter in the atmosphere is minimum at Agra and maximum Jaipur during the monsoon period. The finding suggests that clouds at Agra could be relatively more unstable than those at Jaipur.

Observations have shown that ice-forming acrosols may originate from all the source regions such as, maritime, continental, stratospheric or

Measurements on chloride. sulphate and ice-forming aerosol have indicated that soluble particles might help ice-nucleation.

extra-terrestial.

Millipore filters were used for the study of ice-forming nuclei. Investigations have pointed out that Whatman filter paper No. 42 could be used as next best to millipore.

Measure-RC/R/2 Board

With the cooperation from ments on the Plant Protection Dir- K.R. ectorate of the Ministry of Khemani, Aircraft. Food and Agriculture, flights L.T. on board 'BEAVER' aircraft were organized and measure- C.D.

Biswas, Sharma,

Kapoor, Sharma. C.D.

ments on day-to-day content of soluble and total particulate matter in the giant size range up-to 10,000' made. height were of concentration soluble (hygroscopic) aerosols remains nearly steady at higher levels, but its proportion in the total concentration generally increases with height. The finding suggests that air layers near ground are predominantly more of continental type whereas those at higher levels are of maritime type. Marked variations in the aerosol content were usually found reflected in the measurements at all heights. Measurements made on a hail-storm day pointed out marked increase in the proportion of hygroscopic aerosols with height.

RC/R/3 Identification of Chloride and Sulphate Particles

Identification of in course of test flights to obChloride tain samples of aerosol matter
and on treated glass slides for
Sulphate detection and measurement
Particles of chloride and sulphate components. It was found possible to adopt the silver nitrate technique for identification of chloride aerosols.

Khemani, L.T. Biswas, K.R.

RC/R/4 Precipitation and air Chemistry

(1) Analysis of rain water samples: Rain from convective clouds showed higher contents of anions (chlorides and sulphates) and cations (sodium and potassium) than that from layer type clouds. The variation of chloride content with progress of rain shower from the two

Khemani, L.T. Chugh, G.L. types of clouds is found to be different.

- (2) Chemical composition of hail content: A programme of work of hail! rain water sample collection has been initiated at the State Observatory, Naini Tal with collaboration of the Director and Staff of the Observatory. Analysis of samples collected has revealed that hail contains higher concentrations of anions and cations than rain which either preceded or followed-
- (3) Estimation of trace gases: The day-to-day concentration of trace gases in the atmosphere such as NO, NH, and Cl, as would have possible bearing on colloidal stability of clouds was estimated. The study of sulphur dioxide in the atmosphere has been taken up.
- RC/R/5 Cloud Nuclei.

Measure- Preliminary studies have Sekhon, ments on indicated that the content of the cloud-forming nuclei Forming undergoes marked variation in course of the day and also from one day to another.

R.S.

Collec-RC/R/6 tion Efficiency of

Size.

Previous measurements have suggested that freely falling pairs of droplets in the drizzle size range tend to undergo Droplets collision even when they are of nearly separated initially by few tens the same of diameters in the vertical. Water droplets produced

Bohra, J.N. Paul, S.K.

Code No. Project	Progress	Project Team	Reference
---------------------	----------	-----------------	-----------

from hypodermic needles in kerosene medium studied in high electric fields. Preliminary observations show that these droplets coalesce only when brought under the influence of electric field; the frequency of coalescence depending upto the value of applied field.

Studies in A programme of work on Ramana RC/R/7 atmospheric electricity has Rao, T. Atmobeen planned. Preliminary spheric Electricity analysis of the data collected on hygroscopic aerosols and atmospheric potential gradient has suggested that these

RC/R/8 Studies With Microwave Radar

(1) Generating Cells: Study Biswas, has been made of the K.R. first radar echoes from Chatterjee, cold layer type clouds known as 'generating cells'. The average height of the cell is about 6 km. during winter and 9 km. during monsoon with its depth varying from 0.5 to 1.5 km. Not all of the generating cells have developed into actual rain situations. Seeding by cold technique would help bring about a more desirable level of precipitation development inside.

two are related in certain

periods of the year.

R.N.

- (2) Estimation of rainfall: The feasibility of utilizing the microwave radar for estimating total rainfall has been explored.
- (3) Evaluation of results of seeding trials by radar:

Code No.	Project	Progress	Project Team	Reference
		Progressive development of rain cells in the up- wind and down-wind sectors on all seedable days (Seeded and not- seeded) has been studied for evaluation by radar of the result of cloud seeding experiment in progress at Delhi.		
RC/R/9	Cold Cloud Seeding Experi- ment at Delhi	Fabrication of silver iodide seed generator was comple- ted. Preliminary tests have shown that the equipment works satisfactorily.	Biswas, K.R. Chatterjee, R.N. Sekhon, R.S.	
RC/R/I	O Cloud Seeding Oper- ations	The seeding experiment using warm cloud seeding technique was repeated for the 9th consecutive year at Delhi and 6th consecutive year as Agra. As before, finely powdered common salt mixed with 10 per cent tale has been used for seeding. The operations have been conducted during the 3 months monsoon period, July to September. The following table summarizes the results of all the seeding trials conducted so far at Delhi, Agra and Jaipur.	Biswas, K.R. Paul, S.K. Kapoor, R.K. Kanuga, K.K.	

NUMBER OF TRIALS

Station	Positive result	Negative result	Inconclusive result	Total
Delhi	29	10	13	52
Agra	17	11	8	36
Jaipur	14	7	3	24
Total :-	60	28	24	112

APPENDIX II

2. DEVELOPMENTAL PROJECTS

Code No.	Project	Progress	Project Team	Reference
AC/D/1	Developing a Suitable Filter for the Ultra violet Region, 320 m for use in Filter Photometer.	A thin film 500 A thick of silver has been found to be suitable for maximum transmission at 320 m μ , the transmission sharply drops off on either side. Using a mercury vapour lamps as a source, the transmission band can be thinned out further by the use of a Wood's filter and oxalate solution. The filter would be tested for the determination of minor amount of iron in nickel, and aluminium coins in which oxalate forms a complexing agent.	Sen D. Bhuchar V.M.	AC:8
AC _l D/2	Salaya Balsam-A Substitute for Canada Balsam.	The dispersion, reciprocal dispersive power, absorption spectra of the two Balsams have been examined. These compared very well with each other. It appears that Salaya Balsam, an abundant indigenous material may substitute for Canada Balsam quite satisfactorily. It is an 'Import substitution'.	Bhuchar V.M.	
OPT/D/	Design and test- ing method for doublet type	Design of the testing equipment has been made and is being fabricated.	Singh R.G. Sm. Shanta- bai M.	

Code No.	Project	Progress	Project Team	Reference
	railway signal lenses.			
OPT/D	2 Auto- matic Sky Scanner.	A new sky scanner has been designed and fabricated for recording continuously the brightness distribution of the sky.	Das S.R. Sastri. V.D.P.	OPT: 19
OPT/D/	based on Inter-	Two new shearing inter- ferometers have been de- veloped for testing precision corner cubes and right angle prisms. A method of testing equality of thickness of optical plates by use of the fringes of superposition in reflected light is being developed.	Sen D. O Puntam- bekar P.N.	PT: 20,21
OPT/D	/4 Retino- scope	A retinoscope has been designed and made in NPL and tested by the Opthalmologist at the Willington Hospital.	Singh R.G in collabor- ation with Srivastava K.N. of Willingdon Hospital.	
OPT/E	0/5 Cockpit Illumina- tion Studies.	Measurements were carried out on aircrafts. Comparative tests on aircraft dials and dial lamps are in progress.	Sarma K,S. Dandawate V.D.	:
AM/D_f	1 Design and Fabric- ation of the 3000 kg Dead Load Testing Machine.	The design and fabrication of the machine has been completed. After the calibration of the weights, the machine will be commissioned.	Das Gupta M.K. Sharma. R.S.	
AM/D	2 Design and Fabri- cation of	The design and fabrication of the machine has been completed. Minor attach- ments have to be incorpor-	Das Gupta M.K. Nayyar. R.K.	

an Abras- ated before the machine is ion Test- put into operation. ing Machine.

AM/D/3 Design and Fabrication of a Photoelastic Bench.

Design and design of the bench have been completed, The frame, cation of lens holders and the housings for the polaroids and quarter wave plates have been fabricated. Instrument manufacturers interested in taking up this line of production, have suggested some modifications. These would be incorporated in the design.

Agarwal B,K. Das Gupta, M.K. Agarwal. A.K.

AM/D/4 Design and Fabrication of the Carlson Strain Meter. Preliminary studies with regard to this project have been completed. The design and fabrication of the Strain meter will be taken in hand.

Das Gupta M.K. Bindal M.M. Agarwal A.K. Nayyar. R.K.

H/D/1 Prototype
Calibration
Equipment for
Glass
Thermometers.

The ISI has recently laid down specifications for General Purpose Thermometers. The specifications for all other types have been finalised. The draft specifications for "Methods of Calibration of Thermometers" is being finalised.

Some of the thermometers in the ISI specifications are 55 cm long and the ISO is considering the adoption of these specifications.

Under these conditions, it was considered necessary to develop some prototype calibrating equipment which could be used by ISI, by test houses and by the in-

dustry specially for the long thermometers. The following work has been done in this connection.

1. Thermometer comparator for long Thermometers: 5° to 150°C. Bansal T.D. Wasan V.P.

An equipment has been developed for calibrating such thermometers in the range 0°C to 150°C with a precision upto 0.02 degree. Although performance tests are still being carried out, yet it appears that five such equipments, kept side by side, are capable of calibrating 700 to 1000 thermometers per shift whereas our present capacity is about ½ to 1/3 per shift.

2. Thermometer Comparators for Temperatures above 150°C. Bansal T.D. Wasan V.P.

Silicone fluids and salt baths are freely used for this purpose abroad. The silicone fluids are extremely costly and have to be imported. So alternatives had to be found. A mercury bath and a salt bath have been developed for this purpose. Five such equipments are capable of calibrating fifty thermometers per shift with precision commensurate with the least counts of thermometers used by the industry and research organisations.

Sharma. M.M.

H/D/2 Clinical Thermometers.

1. Equipment for Large Scale Testing of Clinical Thermometers as per IS: 3055.

Pansal T.D.

Code No.	Project	Progress	Project Team	Reference

Special Equipments have been developed for this purpose at the request of ISI. The equipments include:

Central Control Board Constant Temperature Baths Times of Response Equipment—(Ind. Pat. (Pending) Thermometer Cage——(Ind. Pat (Pending) Gauges for Lengths Bulb and Stem Diameter Equipment Tester for Shaking Down

H/D/2

The whole process has been arranged like a chain process on factory production basis.

The Supervisor sits at the Central Control Board. He can have a direct view of each and every process and can check, adjust and control all the equipments with the help of several banks of switches, meters, Dimmerstats, relays, etc- provided on the Central Control Board. The Board is also provided with storage space, for 5000 thermometers (one day's output) and for records and necessary maintenance spares. The complexity of the equipment could be realised from the fact that about 200 wires from various apparatus emanate from the board and it is fed by two, three phase a. c. circuits, one of them being a stabilised voltage supply.

Each Constant Temperature Bath consists of a copper cylinder with a perforated tubular spiral at bottom. The cylinder is placed inside another insulated cylinder. Water is pumped into the spiral. The water fills the inner cylinder and overflows into the outer cylinder from where it is collected and pumped back through an electrical heater with adjustable input. A glass thermometer gives the temperature of the bath.

Light cages for holding 25 thermometers each, have been developed so as to have a small thermal capacity. They hold the thermometers by spring loading and are so designed that thermometers can be loaded and unloaded and adjusted for prisma and bulb level, quickly. For testing the accuracy of the thermometers at a certain temperature, the loaded cage is dipped in the bath for 10 seconds and taken out. Reading of every thermometer is then verified against the bath temperature.

Clinical thermometers used to be marked "½ mt", "I mt", etc. This is deceptive because time required to take body temperature depends not only on the physical constants of thermometer but very largely on conditions of health and disease. In fact, modern biophysical experiments show that under different health conditions a given ½ minute thermometer might take 10 s to 15 mts, or more for reaching

H/D/2

the maximum in the same person.

The overall physical [constants of the thermometer can be checked by measuring its time of response under some standard conditions. A suitable equipment for this purpose has been developed. In this equipment, a thermometer cage is released into a constant temperature bath by pressing a button. As soon as the thermometer bulbs touch the water, a second-clock starts while heating and stirring of bath stops. The cage is taken out after 7.5 to 8 seconds and then each thermometer's reading verified.

Details of other equipments The main are obvious. features of development are being patented.

OPT/D/6 Develop-Automatic Recordtrometer for the Region

A recording grating spectroment of a meter has been made. At present the grating and the lead sulphite detectors imported but the lead sulphide cell of suitable ing Grat- sensitivity is being developed. ing Spec- The instrument would be useful to the industry for detecting traces of water vapour, the Co2, content in a room and for continuous analysis of heavy water besides working as an infrared spectrometer.

Saksena.

HP/ Drying of D/1Coal Fines obtained.

during

 $1-3 \, \mathrm{m}\mu$

It was agreed that drying of coal fines would be confined M.L. only to the duration of sunshine hours, when an air solar heater was to be used to heat

Khanna

HP: 1

Coal
Washings
by Solar
Energy
Utilisation.
(in collaboration
with
CFRI,
Dhanbad.)

air in the initial stages and its temperature further raised subsequently with the use of glass mirror reflectors. The possibilities of storing solar energy in water and its use during the absence of solar energy in a shell-tube heat exchanger looked promising. Solar water heater, developed and perfected in this laboratory, could be used and its heat storage reservoir combined with a shell-tube hear exchanger. (Indian Patent No. 99523, entitled " A method for heat storage and/ or heating of fluids, with special references to solar energy utilisation", was filed in January 1966).

Calculations of the design data of the heat exchanger involving parameters, such as outlet air temperature, length and diameter of pipe, Reynolds number, etc., are in progress.

IP/D/I Development of a Manufacturing Process for Silver Graphite Relay contacts.

A method of making silver graphite relay contacts from indigenous raw materials required by the railways has The probeen developed. perties of the laboratorymade contacts have been determined. They show comparable performance as shown by life tests carried at 95% humidity and 60°C for a period of 100 hrs with 20 makes and brakes per minute.

Sen D. Awasthy B.R. Joglekar G_•D_•

Further work is in progress.

Elec/ Micro-D/1 wave Tube (i) Work was started in making our own matrix cathodes for the klystrons.

Chandra K. Parshad R. Arora T.R.

Code No.	Project	Progress	Project Team	Reference
	(Kly-strons).	Earlier they were imported. The process has been developed snecessfully. (ii) Work has been started on fabricating 10-cm klystrons used in radars. The klystrons have limited life and are imported and so to keep our radars operative, it would be highly desirable to fabricate these klystrons. Sufficient progress has been made. (iii) High efficiency double gap klystrons: This is a new kind of klystron being developed here. These klytsrons using double gap interaction due to increased beam coupling without the undesirable beam loading, are expected to operate with high efficiencey as compared with the conventional reflex klytsrons already available. Special cavities for the double gap klystrons were made and tested and incorporated in demountable klystrons (using demountable vacuum system), A typical tube gave 200 mw at 3000 mc/s. It is hoped to bring the tube to a finished state soon for its use in radar, communication system and elsewhere.	Chandra K. Arora T.R.	

Elec. MicroD/2 wave
Components,
Materials
and Ferrite Devices.

I. Microwave Components Parshad R. and Materials. Chandra K.

Electroforming of waveguide components has been
perfected and the process is
in operation for supplying
microwave testband components to a number of institutions.

Kumar R.C.
Miss Bhagya
Laxmi
Arora T.R.
Bhatnagar H.
Kataria P.

Parshad R. Elec: 9 Chandra K. Kumar R.C. Miss Bhagya Laxmi Arora T.R. Bhatnagar H. Kataria P.

The process has also been referred to N.R.D.C. for industrial exploitation.

Other complex components like slotted-section directional couplers, matched loads, attenuators, flexible wave-guides are being made.

All the above components are in great demand by outside institutions and their making would be a step in the direction of self-sufficiency and saving of foreign exchange.

Microwave absorbing materials and low-loss high dielectric constant materials are bedeveloped. Sufficient progress has been made.

II.Microwave Ferrite Devices.

The object is to develop and Chandra K. Elec: 3,4 make available to the coun- Parshad R. try microwave ferrite devices like isolators circulators, phase shifters, all variable attenuator etc.

A broad-band dielectric loaded wave-guided ferrite isolator for x-band and C-band have been made. Work on it has been completed.

3-port Y-circulator is being developed. Initially a narrow-band circulator was successfully made. Attempts are being made to make it broadbanded for increased usefulness. By employing new techniques, a good progress has been made in this direction.

Aggarwal V.K.

A new type of microwave attenuator-cum-isolator, using Faraday Rotation principles is being developed.

Principles of a Ferrite frequency meter for quick determination of frequency over a broad range has been made and will be developed in the coming year.

Elec/ D/3

wave Techniques and Measuretheir Applications.

I. Micro- Coupling of two or more klystrons for increased power under frequency locked conditions has been investigated. Techniques were developed, first for coupling under C.W. ments and conditions and later under condition of pulsed, and frequency modulation.

Elec: 5 Parshad R. Chandra K. Aggarwal R.K. Kumar R.C.

Full success has been achieved. The efficiency of the coupled system being almost 100%. The power under frequency locked conditions is equal to the sum of the power outputs of individual tubes.

The work has been completed.

II. Measurement of impedance at Microwave Slotted line.

Slotted lines are difficult to make, are expensive and give errors in measurement particularly for medium and high voltage standing wave radios. The measurement of impe-Frequen- dance is a necessity for any cies with- kind of microwave measureout using ment and so attempts were made to evolve new means of impedance measurement eliminating the use of the slotted section.

A new method for measuring impedance, using a precision attenuator and directional couplers has been developed.

Two papers read at I.T.E. conventions and will be published in due course.

Another method, for routine measurement and not needing precision attenuator was also devised using a cross-directional coupler and a movable short. The work has been completed.

tant and Loss.

III. Mea- Different methods of accusurement rate measurement of dielecof Dielec- tric constant and loss of solids tric Cons- and liquids at x-band have been set up. The object is to devise new instrumentation for the measurement and use in techniques for elucidation fundamental properties matter.

> New wave-guide methods have been developed for measurement of dielectric properties of low-loss solids. The methods are more accurate than the existing methods. (Paper under consideration).

> Investigation on correlation of dielectric properties of powders with those of the corresponding solids has been devised, which yields greater accuracy than any previous formula. The method would be useful for investigating the properties of solids which in bulk cannot be obtained in large enough size for fitting the dimensions of waveguides.

Parshad R. Elec: 12 Chandra K. Dube D.C. Yadav R.S.

Code No.	Hroject	Progress	Project Team	Reference
Elec/ D/4	Electro- nic Cir- cuits and	Investigations have been done on dielectric behaviour of liquid air and of liquid mixtures of chloroform-acetone and chloroform-ether. (Paper under consideration). The object is to develop new kind of electronic circuits particularly those employing		
	Instru- menta- tion.	counting and switching techniques and to emply the techniques developed here for developing instruments useful to industry, Defence and Government Institutions, to know their needs and help them and to get ideas for new work.		
	I. Elec- tronic cir- cuits	The following circuits have been investigated:	Parshad R Suri S.P., Singh T.	Elec: 8
		(1) Digital readout for transistor decade counter. Differ ent methods like diode matrix and resistance logic has heen achieved to get the in-line readout of decade counting system.		
		The work has been completed.		
		(2) Two new kinds of decade counting techniques have been developed. One technique uses the loading of a transistor of the counting circuit, by an auxiliary circuit at the desired count, and the other uses resistance logic in the newly introduced method of binary-quinary code for decade counting.	I	Elec: 10, 17
		(3) Operation of transistor free running multivibrator.		

The variation of frequencies and wave-shapes as a function of collector resistor, type of transistor, voltage and temperature is being investigated. New results and applications are expected,

(4) A constant frequency transistor free running multivibrator

Thermistors and zener diodes have been used in the multivibrate circuit to obtain. appreciable frequency constancy over wide range of temperature and voltage. The development circuits can form secondary sources of constant frequencies for many practical applications. The work has been completed.

(A paper has been communicated).

(5) A constant - amplitude radiofrequency transistor oscillator circuit using negative feedback has been developed. The circuit will have use in transistor radios, signal generators and other electronic instrumentation. The work has been completed.

(A paper is under consideration.

II. Electronic tation.

(1) A general purpose fast (I mc/s) decade counter havinstrumen- ing digital readout has been developed.

> The instrument would be given to industry.

Suri S.P. Parshad R. Parminder Singh Singh T, Singh S.K. Inder Bhan (2) Preset counter and its application.

A high speed present counter, yielding an output trigger after a predetermined number of input trigger was made. The maximum (200 Kcs) is about ten times that announced so far in litrature. In one form of the counter, in line readout can also be had. A number of industrial firms have expressed interest in making it or using it.

A mechanical set-up for use of the counter for automatic batching and filling (of bottles) in industry has been under construction. A demonstration unit has almost been completed.

It is hoped that maturing of the automatic bottle filling operation, using the present counter will be an important step in obtaining automation and speed in the pharmaceutical and other industries.

The counter has been referred to C.S.I.R. for industrial manufacture.

At present these machines are only available in foreign countries. The pharmaceutical industries here have shown strong interest in these appliances.

(3) Transistor curve tracer.

A transistor curve tracer exhibiting the family of transister characteristics on a caParbhakar A.C. Surrinder Singh Gautam C.B.L.

Code No.	Project	Progress	Project Team	Reference
-------------	---------	----------	-----------------	-----------

thode ray screen is near completion. The instrument would be very useful in testing transistors in a relatively short time.

(4) Instrument for unilateralization of I.F. stages.

The making of this instrument was taken up to help transistor radio industry. It is nearly complete. Use of this instrument would help save time in making I.F. stages and appreciably decrease rejection factors in radio industry.

(5) Reduced voltage protection devices.

A cheap instrument has been made to protect air conditioners, refrigerators and other appliances using electronic motors, from damage when the main voltage fluctuates to low enough values.

The work has been completed.

The device has been referred to C.S.I.R. for industrial manufacture.

(6) A sequential switching timer.

One instrument uses transistors and relays and the other uses transistors only for creating the switching cycle. The timers have uses in industry and general applications. The instrument will form a part of process already referred to N.R.D.C. for industrial manufacture of device based on "Sequential switching techniques".

(7) Surge detector.

An instrument for detecting transients in supply mains has been developed at the instance of a computor industry.

Sponsored by industry.

(8) A deflection type frequency meter in the 0-1 mc. range employing counting rate technique is being developed. The instrument is stablised against temperature and voltage variation. The instrumet is near completion.

Elec/ Thin film devices.

Thin film technology has in recent years become very use ful for making electronic devices like resistors, capacitors and transistors, for use in integrated circuits and for microminiaturization.

For the first time in India, a thin film tellurium type transistor (TFT) has been fabricated. Cadmium sulphide TFT is under fabrication.

Thin film capacitor using SiO as the insulator have been made, and its properties investigated.

Group IIJ-V (Indium-Antimonide) thin films have been made. This would be used for Sharma S.K. Elec: 14 Parshad R. Verma B.S, Malhotra G.L.

Elec: 15

Code No.	Project	Progress	Project Team	Reference
		Hall probes and other applications. A Ph.D. thesis on study of phase transformation of thin film by electron diffraction has been completed and submitted.		
DPEC/ D/1		Ceramic composition magnets have been developed. The process is under limited pilot plant trials to assess the process variables. Two firms have been licensed the process.	Ganapathy C.V. Gupta S.C. Aftab Ahmad	d
DPEC/ D/2	Short- cum- Medium Wave Ferrites.	These have been successfully developed and limited production started in the pilot plant. Samples have been supplied to the Radio Industry for trials.	Ganapathy G.V. Govindaswar G. Naraynan K.	
DPEC/ D/3	Piczoelec- tric Cera- mics.	Zirconate ceramics have been successfully developed and limited quantities have been supplied to a Defence Estt. Experiments on cylindrical transducers are under way. Ceramic filters for Intermediate frequencies have been made and tests regarding its stability are being conducted.	Ramamurti T.V. Ganapathy C.V. Menon T.R.K. Narayana- swamy N.	
DPEC/ D/4	Technical Geramics.	Ceramic compositions suitable for trimmer bases have been developed and are under limited production. More than 20000 pieces have been supplied to the Radio Industry and more are to be supplied.	Ramamurti T.V. Shiv Saran Rangarajan S. Bangari N.S.	
DPEC/ D/5	Professional Ferrites.	These are low frequency ferrites used in Telecommunications, by I.T.I. High priority has been given to this project.	Ramamurti T.V. Ganapathy C.V.	

Code No.	Project	Progress	Project Team	Reference
		Compositions with permeability of 2900+20% have been developed and toroids have been made. Pot cores are being developed.	Gupta S.C. Rhanduja I Santokh Sii Ved Singh	R.S.
DPEC/ D/6	Micro- wave Ferrites.	Ferrites suitable for isolators and circulators used in micro- wave components have been developed and tested by the Electronics Dvn. ITI has evin- ced an interest in these.	Rammurti T.V. Gupta S.C Ganapathy C.V.	
DPEC/ D/7	High Tempera- ratures Thermis- tors.	The RDSO Railway have referred a problem to us to make Thermistors suitable for operation at 400°C for use in Railway safety. These have been successfully developed and we are investigating methods of making them in quantities and to stabilise the process.	Ramamurti T.V. Nair N.K.	
DPEC/ D/8	Volume Control Tracks.	The Radio Industry requires a process to be developed for making carbon composition tracks for volume controls. Preliminary work has been started and trials on pressing moulded tracks are to be commenced.	Ramamurti T.V. Nair R.K.	
DPEC/ D/9	Special Chemical Prepara- tions for electronic Industry	Silver paint (conducting cement) has been developed for use in Resistors, and silver mica capacitors, control tracks etc. and supplied to several parties. A patent has been filed. Similarly magnetic oxide for recording tapes and carbon paint for volume control tracks also have been developed.	Ganapathy C.V. Khullar S.I Smt. Rama Ramchadra	M. Devi

APPENDIX III

3. STANDARDS

Code No.	Project	Progress	Project Team	Reference
ECY/ST/1	Mainten- ance and Improve- ments of the Electri- cal Stand- ards of Resistance	The equipments for the maintenance of the Standards of Resistance and Electromotive Force had already been set up. Three new standard resistances and six new standard resistances and six new standard cells were flown from U.K. after prolonged observation and check at the British NPL and immediately included in the Standards and the value of the standards recalculated after the cross-check. A prolonged intercomparison has been carried out since and work of setting up of these standards has thus been completed.	Batra V.K. Sircar B.	
		A few standard type resistances of one ohm have been fabricated using manganin wire annealed in an atmosphere of Nitrogen at 550°C. These have been found to be quite stable and compare favourably with imported ones. Some more resistances are being fabricated with a view to making them available to other users.		
ECY/		The Electrostatic voltmeter has been installed together with its 5·3 meters long scale and high intensity lamp. A stabilised D.C. power supply has been assembled to be used for calibration	Pradhan M.M.	

Standard

purposes. The insulation and the sensitivity of the instruments have been considerably improved. Further improvements are being made after which the instrument will be used, as a transfer standard.

Ice Point H/ST/1 Cell for TPW:

of Water Triple Point (TPW), cells are used for: (i) calibrating the Platinum Resistance Thermometer; (ii) Cold Junction of High Thermocouples: Precision and for Fiduciary Point Correction of Very High Precision Glass Thermometers. In cold countries they are 2 to 3 cm dia., about 25 to 30 cm. long and can be maintained round the clock in insulated jars packed with crushed or shaved icewhenever a precision better than 0.1 deg is desired near Ice Point. In our climatic conditions, it was found necessary to use much larger TPW cells and the iar method of maintaining them was found to be absolutely inadequate.

An ice point cell has been developed which can maintain the temperature all round the TPW cell, at 0°C within 50 mdeg, round the clock. It is thus possible to maintain a constant temperature of 0.01°C (exact) in the TPW cell for several days at a stretch-a necessity in working the IPTS.

Ice Shav- It is well known that the H/ST/2 commercial ice, or the ice Machine: made by refrigerating dis-

Bansal T.D. Wasan V.P.

Bansal T.D.

tilled water is not uniform in temperature. For thermometry work, crushed ice has been used. But it has been shown in one of our earlier publications that finely Shaved Ice is far more dependable and that in this condition even commercial ice can be made to give the same precision of temperature measurement as specially refrigerated ice-as far as the Ice Point is concerned.

The Ice Point Cell for the triple point of water cells, mentioned under item 1, required 400 to 500 kg of finely shaved iee at short notice.

Although ice shaving has been done in many ways yet a dependable equipment which would last long and use commercial slabs as well as large crushings of ice, and still give the required quantity of shaving without introducing impurities, does not seem to have been designed.

A suitable Ice Shaving Machine satisfying these requirements has been developed. The machine is likely to have commercial applications also.

H/ST/3 Standard Optical Pyrometer Disappearing Filament Type Pyrometer using Calibrated Sectors and an Optical Filter of known Characteristics is used in Standardising Laboratories abroad, for realising the IPTS above 1063°C. Such an equipment of

Bansal T.D. Wasan V.P. Kukreja H.R. precision, high enough for a Standards laboratory has always to be developed in the laboratory itself.

After several years of sustained efforts, a suitable equipment has now been developed. It has been standardised and with its help, Sub-standard Strip Lamps as well as Optical Pyrometers and Disappearing Filament Lamps have been calibrated.

Under favourable conditions, it gives a reproducibility of the order of 0.5 deg at 1800°C.

H/ST/4 Potentiometer Method for Platinum Resistance Thermometers.

Potentiometer

Method quires a suitable bridge. A bridge worth a Standards Platinum Laboratory, suitable for our Resistacilimates has not been designed anywhere so farthermometers. The Potentiometer Method has therefore been utilised for using the high precision platinum resistance thermometers, for realising the IPTS.

Bansal T.D. Wasan V.P.

LT/ST/1 Precision Platinum Resistance Thermometry

Two more platinum resis-Platinum tance thermometers have been constructed this year (one uncalibrated platinum resistance thermometer, if R.K. imported, costs nearly Rs. Zinc point and 2750/-). liquid oxygen point apparatus have been set up. The of the eight resistances platinum resistance thermometers have been measured at the sulphur, zinc, steam and triple point of water.

Baveja K.D. Reddy Y.S. (upto 15.12.65) and Luthra R.K. (from 1.2.66)

Code No.	Project	Progress	Project Team	Reference
		Measurements have also been made for five thermometers		

at the liquid oxygen point. Work on the evaluation of the constants of the thermometers in Callendar Van-Dusen equation, from the data collected, is being done.

OPT/ ST/i Fluorescent and Gas Discharge Lamps.

Photometric A three metre integrator Sarma K.S. standardi- has been designed for the Dandawate V.D. sation of standardisation work.

APPENDIX III

3. STANDARDS

Code No.	Project	Progress	Project Team	Reference
ECY/ ST/1	Setting up, Mainten- ance and Improve- ments of the Electri- cal Stand- ards of Resistance and Electro- motive Force, and Designing and Fabri- cation of Standard Type of Resistances	The equipments for the maintenance of the Standards of Resistance and Electromotive Force had already been set up. Three new standard resistances and six new standard cells were flown from U.K. after prolonged observation and check at the British NPL and immediately included in the Standards and the value of the standards recalculated after the cross-check. A prolonged intercomparison has been carried out since and work of setting up of these standards has thus been completed.	Batra V.K. Sircar B.	
		A few standard type resistances of one ohm have been fabricated using manganin wire annealed in an atmosphere of Nitrogen at 550°C. These have been found to be quite stable and compare favourably with imported ones. Some more resistances are being fabricated with a view to making them available to other users.		
ECY/ ST/2	Setting up, Mainten- ance and Improve- ments of DC/AC Transfer	The Electrostatic voltmeter has been installed together with its 5:3 meters long scale and high intensity lamp. A stabilised D.C. power supply has been assembled to be used for calibration	Pradhan M.M.	

Standard

purposes. The insulation and the sensitivity of the instruments have been considerably improved. Further improvements are being made after which the instrument will be used, as a transfer standard.

H/ST/1 Ice Point Cell for TPW:

of Water Triple Point (TPW), cells are used for: (i) calibrating the Platinum Resistance Thermometer; (ii) Cold Junction of High Thermocouples: Precision and for Fiduciary Point Correction of Very High Precision Glass Thermometers. In cold countries they are 2 to 3 cm dia., about 25 to 30 cm. long and can be maintained round the clock in insulated jars packed with crushed or shaved icewhenever a precision better than 0.1 deg is desired near Ice Point. In our climatic conditions, it was found necessary to use much larger TPW cells and the iar method of maintaining them was found to be absolutely inadequate.

An ice point cell has been developed which can maintain the temperature all round the TPW cell, at 0°C within 50 mdeg, round the clock. It is thus possible to maintain a constant temperature of 0.01°C (exact) in the TPW cell for several days at a stretch-a necessity in working the IPTS.

H/ST/2 Ice Shaving commercial ice, or the ice Machine: made by refrigerating dis-

Bansal T.D. Wasan V.P.

Bansal T.D.

tilled water is not uniform in temperature. For thermometry work, crushed ice has been used. But it has been shown in one of our earlier publications that finely Shaved Ice is far more dependable and that in this condition even commercial ice can be made to give the same precision of temperature measurement as specially refrigerated ice-as far as the Ice Point is concerned.

The Ice Point Cell for the triple point of water cells, mentioned under item 1, required 400 to 500 kg of finely shaved ice at short notice.

Although ice shaving has been done in many ways yet a dependable equipment which would last long and use commercial slabs as well as large crushings of ice, and still give the required quantity of shaving without introducing impurities, does not seem to have been designed.

A suitable Ice Shaving Machine satisfying these requirements has been developed. The machine is likely to have commercial applications also.

H/ST/3 Standard Optical Pyrometer Disappearing Filament Type Pyrometer using Calibrated Sectors and an Optical Filter of known Characteristics is used in Standardising Laboratories abroad, for realising the IPTS above 1063°C. Such an equipment of

Bansal T.D. Wasan V.P. Kukreja H.R. precision, high enough for a Standards laboratory has always to be developed in the laboratory itself.

After several years of sustained efforts, a suitable equipment has now been developed. It has been standardised and with its help, Sub-standard Strip Lamps as well as Optical Pyrometers and Disappearing Filament Lamps have been calibrated.

Under favourable conditions, it gives a reproducibility of the order of 0.5 deg at 1800°C.

H/ST/4 Potentiometer Method for Platinum Resistance Thermometers.

Potentiometer

Method quires a suitable bridge. A bridge worth a Standards Platinum Laboratory, suitable for our Resistacilimates has not been designed anywhere so farthermometers. The Potentiometer Method has therefore been utilised for using the high precision platinum resistance thermometers, for realising the IPTS.

Bansal T.D. Wasan V.P.

LT/ST/1 Precision Platinum Resistance Thermometry

Two more platinum resis-Platinum tance thermometers have been constructed this year (one uncalibrated platinum resistance thermometer, if R.K. imported, costs nearly Rs. Zinc point and 2750/-). liquid oxygen point apparatus have been set up. The of the eight resistances platinum resistance thermometers have been measured at the sulphur, zinc, steam and triple point of water.

Baveja K.D. Reddy Y.S. (upto 15.12.65) and Luthra R.K. (from 1.2.66)

Code No.	Project	Progress	Project Team	Reference
		Measurements have also been made for five thermometers		

at the liquid oxygen point. Work on the evaluation of the constants of the thermometers in Callendar Van-Dusen equation, from the data collected, is being done.

OPT/ ST/i Fluorescent and Gas Discharge Lamps.

Photometric A three metre integrator Sarma K.S. standardi- has been designed for the Dandawate V.D. sation of standardisation work.

APPENDIX IV

4. CALIBRATION AND TESTING

Code No.	Materials	No. of items	
10.	Acoustics Division		
A/T/1	Loudspeakers	2	
	Vibrating machines	16	
	Sirens	12	
	Absorption and insulating materials	4	
	Microphones	3	
	Auto-horns	2	
	Audiometer	1	
	Sound reinforcement system	1	
	Magnetic recording tapes	33	
	Miscellaneous	41	
	Analytical Chemistry		
AC/T/1	Water	29	
	Steel, cast iron, etc.	53	
	Non-ferrous alloys	25	
	Building materials	45	
	Wires, etc.	25	
	Fluoride (analysis and preparation)	8	
	Sand, quartz, etc.	4	
	Miscellaneous chemicals and other products	46	
	Applied Mechanics		
AM/T/1	I. Calibration at factory premises		
	1. Tensile Universal Testing Machines	5	
	2. Compression testing machines	4	
AM/T/2	II. General Testing and Calibration		
	1. Proving rings	120	
	2. Tacks	27	

HP/T/1 Viscometers
HP/T/2 Abel's Flash point apparatus

5

Code No.	Materials	No. of items
HP/T/3	Greases	12
	Industrial Physics	
IP/T/1	Carbon brushes	10
IP/T/2	Wagner Turbidimeter for testing of cements	7
	Low Tempereture	
LT/T/1	Domestic Refrigerator	5
LT/T/2	Liquid air container	7
	Optics	
OPT/T/1	1. Lenses, mirrors, prisms, plates, etc.	75
	2. Calorimeteric tests, viz. signal glasses, filters, reflectors, lamps, etc.	48
	 Spectro-chemical analysis of arc carbons, mica, liquid gold, etc. 	10
	4. Photometric tests, viz. lamps, etc.	128
	 Photographic tests, viz. photomicrographic developer, etc. 	hs, 101
	Weights and Measure	
	(1) Calibration	
WM/T/1	Mass Section: Sets of Weights for scientific purposes and the Weights and Measures Enforcement Departments	90
WM/T/2	Volumetry Section: Pipettes, Burettes, flasks, etc.	298
WM/T/3	Hydrometry Section: Different types of hydrometers	213
WM/T/4	Length Section: Slip and precision gauges, sieves, viscometers, length measures, etc.	236
WM/T/5	Horology Section: Stop watches and timepieces.	22

Code No.	Materials	No. of items	
	(II) General Tesing	Yes a second	
WM/T/6	Balances, pressure gauges, taximeters, autorickshaw faremeters, magnetic tapes, electrical appliances, soil testing equipment, etc.	164	
WM/T/7	For other Divisions in the Laboratory	261	
	X-ray		
XR/T/1	Oil well cement	83	

Testing Fees Realized During The Year 1965-66

Name of the Division	Amount	
	Rs.	
Weights and Measures	36,904.14	
Acoustics	3,668.03	
Electricity	10,772.53	
Optics	4,695.77	
Industrial Physics	1,099.00	
Heat and Power	4,170.70	
Analytical Chemistry	7,018.00	
Applied Mechanics	18,100.00	
Electronics	450.00	
D.P.E.C. Unit	252.00	
Low Temperature	900.00	
X-ray	345.00	
Instrumentation (Repairs)	2,409.00	

APPENDIX V

5. SERVICE TO INSTITUTIONS INDUSTRY

Code No.	Project	Progress	Project Team	Reference
j	Auditoria.	About 25 cases of technical advice were rendered to various parties reg: acoustics of auditoria and lecture halls, special purpose sound reinforcement and public address systems, elimination of noise and vibrations, etc.		For Govt. Deptts., universities and private parties.
AC / S/1	Estimation of fluori- des in Rare Earths.	In order to standardise the material samples of rare earth fluorides recived from various sources these were analysed for their fluorine content.	Amar V.K. Verma M.R Agarwal K.C.	
		Rare earth fluorides are used as core materials in are carbons. The material was digested with sulphuric acid and the distilling acid was collected under water and the same titrated alkalimetrically. Very consistent results were obtained.		
AC/S/2	Estimation of Mercaptobenzo-thiazole.	This is an important accelerator in rubber compounding, the manufacture of which has recently been taken up in India. In order to carry out a survey of the quality of the material manufactured, samples were obtained from various sources of manufacture and analysed for their M.B.T. content. The compound was precipitated as copper, silver salt and the estimation carried	Verma M.R. Gupta P.K.	

Code No.	Project	Progress	Project Team	Reference
		out by either igniting the precipitate or direct weighing.		For the Indian Standards Institution.
AC/S/3	Ink for writing permanent record.	A special requirement was to develop an ink which would withstand obliteration from acids, alkalies, solvents, oxidizing and reducing agents and thus guard against fraud. A composition has been prepared which stands upto these tests. However, further improvements have been suggested.	Asha Ram Puri V.D. Verma M.R.	For the Min. of External Affairs, Govt of India.
AC/S/4	Detection of adulterants in asbestos Magnesia composition.	85% magnesia-asbestos compositions are normally specified in ASTM or other standards for thermal insulation. On carrying out a survey of the basic magnesium carbonate available in the country, it was found that the composition does not correspond to 4Mg 00 ₃ (OH) ₂ 5H ₂ O as envisaged in ASTM Further it had been reported that vegetable fibres are being used as adulterants in place of asbestos.	Trehan J.C. Verma. M.R.	For the Indian Studards Institution.
		Complete analysis of available samples of basic magnesium carbonate, asbestos-magnesia and other insulating compounds was made. A test was also devised for		
		the detection of vegetable fibres and this is based on a colour developed with the loroglucinol.		•
Elec/S/1	Main-	The standards housed at	Ghose T.I. Seed P.C.	

tenance ATA were maintained and Sood P.C.S.

Code No.	Project	Progress	Project Team	Reference
	and Broad- cast of Time, Fre- quency Stand- ards at ATA.	broadcast for two hours everyday on working days. New instrumentation was fabricated in the process of switch over to transistorized equipment. New battery chargers were fabricated for providing reliable and troublefree stand-by power supplies.	Krishan G Sachdeva.	
Elec/S/2	Monitoring of Broad- cast Stand- ards of Time and Frequency.	Before the broadcast of station ATA are done, the Time pips are monitored at the NPL with respect to our own Time and Frequency signals from foreign stations. The work was carried out with regularity. Also transistor instrumentation was developed as a stand by and a substitute for vacuum tube instruments.	Ghose, T.I Taneja P.N Inderjeet. Gulati. K.I	ı.
		A set-up for measuring frequency accurately, based on the local frequency developed. Frequency calibration service was extended to industry and Defence.		
HP/S/1	Loss on Evapo- ration of Greases.	Results of determination of loss on evaporation of the grease samples, for fixing the limits of reproducibility and repeatability of the test method, were reported at the meeting of CDC 29 ISI held in Bombay in September 1965.	M.L.	For Indian Standards Instition
IP/S/1	Testing of Pressure Sensitive Carbon Discs	Testing equipment for pressure sensitive carbon discs were designed and built and used for measuring pressure resistance characteristics of carbon discs received from Naval Department.	Dutta K.K. Bulsara A.N. Joglekar. G.D.	Naval Deptt.

Code No.	Project	Progress	Project Team	Reference
	Service to Industry.	Enquiries on particle size and pore size distribution and moisture determination were replied.	John P.T.	
IP/S/2	Help to Industry.	A representative from M/s. Assam Carbon was trained in the manufacture of arrestor carbons for telephones by extrusion method. Dies were designed and made, compositions extruded and processed. Physical properties of the carbons were determined in green condition, and before and after each processing, i.e. baking, immpregnation and re-baking.	Sen. D. Verma C.L. Awasthy. B Joglekar. G	.R.
	Running and Main- tenance of Air and Nitrogen Liquefier Plants.	A total of 5344 litres of liquid air and 1108 litres of liquid nitrogen were supplied to Divisions, Delhi University, Defence Science Orgn., and the I.I.T.Kanpur.	Singh N.N. Khandekar, R.S. and others.	
	Advice on Domestic Refrigera- tors.	A second visit to the Refrigerator Section of Messrs Hyderabad Allwyn Metal Works Ltd. Hyderabad was made in December, 1965. Suggestions for improving the overall performance of the refrigerator were given. A summary of suggestions and technical discussions was sent to the firm.	N.N.	Messrs. Allwyn Metal Vorks Ltd., Iyderabad
RPU/S/	1 Vertical Incides nce Ionos- pheric Sound- ings.	IQSY: Project. The ionosonde is operating according to international schedule and working well. Records are available for 80% of the scheduled time. Special sounding schedules were introduced during world days.	Saha A.K. Mahajan K Narasing R B.C. Rangaswar	ao

Code No.	Project	Progress	Project Team	Reference
RPU/S/2	Radio Propa- gation Service.	RRC-A series on the Ionospheric Data and RRC-B series on prediction are being issued regularly. For prediction purposes an additional solar index based on solar radio flux is being used. Special arrangements for supply of weekly Ionospheric Data to Boulder USA and to DIRL, Hyderabad have been introduced.	Mitra. A.P. Saha A.K. Miss. Agarw Jain, V.C.	val, S,
RPU/S/3	Radi Patrol of Solar Flares-	IQSY: Project, Patrol kept for entire period. Provided special service to manned space flights, specially Gemini 6 and 7 rendezvous. New work on combined use of SID and satellite X ray measurements was reported at the COSPAR meeting at Buenos Aires, May 1965.	Mitra A.P. Subramaniya C.V. Saha. A.K.	am
XR/S/1	-	X-ray studies of powders and pastes used in the magnetic crack detection method were carried out.	Kundra, K.	d.
XR/S/2	-	Ferrites, prepared in the NPL, were tested.		
XR/S/3		Clays and minerals like stilbite, covellite, chlorites were tested.		
XR/S/4		Grey-black thin coatings on germanium plates were tested.		
Inst/S/I	Servicing of Instruments	There is a small nucleus for servicing instruments; though this is a very small unit, it has rendered vauable help. The instruments listed below which came from outside laboratories and hospitals were put back into service during the last year.	Suri S.K.	

Code No.	Project	Progress	Project Team	Reference
-------------	---------	----------	-----------------	-----------

Audiometer. Opthalmoscope, Slit Torch, Laryngoscope, Twin-Light Carrier, Eye Machine, Torsion Balance, Electric Desalter Electrophoresis, Power Pack, Pace Maker, Flame Photometer, Microscope, Optitherm, pH Meter, Synaptophore, Perimeter, Binocular Microscope, Electrograf, Electrophoresis Apparatus, Colorimeter, Oven, Blood Pressure Instrument, Absorption Metre, Temperature Recorder, Photometer, Universal Bridge, Electric Meter, Controlled Bath Inspissator, Vac. Gauge, Electric Punch, Slide Rotator, Amblyscope, Refractometer, Temp. Controller, Chronometer, etc.

Audiometer. Opthalmoscope, Slit Torch, Laryngo-scope, Twin-Light Carrier, Eye Machine, Torsion Balance, Electric Desalter Electrophoresis, Power Pack, Pace Maker, Flame Photometer, Microscope, Optitherm, pH Meter, Synaptophore, Peri-meter, Binocular Microscope, Electrograf, Electrophoresis Apparatus, Colorimeter, Oven, Blood Pressure Instrument, Absorption Metre, Temperature Recorder, Photometer, Universal Bridge, Electric Meter, Controlled Bath Inspissator, Vac. Gauge, Electric Punch, Slide Rotator, Amblyscope, Refractometer, Temp. Controller, Chronometer, etc.

APPENDIH VI

6. PILOT PLANTS

	Code No.	Project	Progress	Project Team	Reference
	IP/PP/1	PROJE	CTOR CARBONS		
	IP/PP/1.1	ment and	The production was continued from last year. Fifty seven batches were extruded and eighty two backing runs were carried out.	Joglekar G.I Chari S.S. Kapur S.K, Verma C.L. Awasthy B.I	
			Production batches were handled. The baking efficiency was improved and the capacity increased by increasing the size and number of furnaces. Economic aspects of production are being continuously reviewed.		
1			The carbons produced were tested commercially in the cinema houses at Delhi, Madras, Nagpur, Bhusawal, Jalgaon, Akola and Secundrabad, Bhopal and Chittur.		
			The carbons are being passed on to the industry. 1500 pairs were sold in 1966.		
	IP/PP/1.2		Arrangements have been made for testing physical and chemical properties of coaltar and pitch. A laboratory mixer capable of being heated to 200°C and of taking 1 kg charge has been designed and fabricated. Modifications have been made to the combustion furnace for eliminating hydrogen from	Iyengar T.R	,G.

Project Code Reference Hroject Progress Team No.

the oxygen used for combus-

IP/PP Study of /1.3rials.

The study of the use of Raw Mate- indigenous carbon black was continued. Tar binders were used and studied with respect to mixing, reduction in wastages and the improvement of the quality of the products in the production batches.

Kapur S.K. Verma C.L.

Rare Earth Fluorides produced at Alwaye Plant are being studied in comparison to the product previously obtained from Trombay Plant. The effect of heat on sintering of rare earth fluorides at various temperatures was investigated.

IP/PP/ 1.4 dustrial Equipment.

Design and A new electric furnace of Manufac- larger capacity for baking ture of In- was designed, fabricated and used. The capacity of the old furnaces was increased by using larger muffles. has increased the baking capacity.

Kapur S.K.

DPEPC/ The Deve-PP/I. lopment duction for Electronic Component.

The Development of the Production Unit for Electroand Pro- nic Components has been running the pilot plant for ferrites for the entertainment industry on a commercial The monthly turn basis. over is 1.5 tonnes of ferrites or 18 tonnes per annum.

Rammurty T.V. Ganpathy C.V. and Others

The total sales for the fiscal vear 1966 has been 12 tonnes valued at Rs. 2.72 lakhs. Order for 30 tonnes of antenna rods and coil cores valued at Rupees 5-15 lakhs are onhand. The nett profit for year ending 1966 is Rs. 68,000/--

We have been working intensely on the development of suitable composition of high permeability ferrites used in the Telecommunications Industry, and have successfully made high permeability toroids. On strength of our findings we drew the attention of Government that NPL will be in a position to develop produce pot cores required by the Indian Telephone Industries. A high committee of representatives of the Communications Ministry, CSIR. and NPL met on 9th March, 1966 and decided that NPL should make pot cores to International specifications suitable to ITI whose requirements would be to the ture of Rs. 16 lakhs annually and we should stop production of Entertainment grade ferrites in the pilot plant and switch it over to the making of 'professional' ferrities after the samples have been approved by ITI.

The Unit has also successfully developed microwave ferrites and high frequency ferrites. An order for 10,000 coil cores operating at 5 and 10 Mc/s has been received from CEERI, Pilani for the television receivers which are being produced there.

DPEC/ Carbon PP/2 Tracks for Volume Volume controls have been developed successfully as well as a process for forming tracks on laminates. Two

Code No.	Project	Progress	Project Team	Reference

Controls.

firms have shown interest in the process and are prepared to finance it as a project. Negotiations are going on.

DPEC/ High Fre-PP/3

quency Ceramics Carbon film

The technical ceramics group is regularly producing on a limited scale, ceramic for Trim- cores for carbon resistors. So mers and far, we have supplied 2, 75,000 pieces to date. We are continuing to produce Resistors, them, our present rate of production being 40 to 50,000 pieces a week.

> Trimmer bases and ceramic washers for trimmers being supplied regularly to Messrs Murphy India Ltd. So far, 27,100 pieces have been sent and they have been approved. The firm has placed an order for 2 lakhs pieces.

> We have recently licensed Messrs Chemical Porcelain Factory, Khurja (UP) Technical Ceramics their staff is under training in our Pilot Plant.

Thermis-DPEC/ PP/4 tors

High temperature thermistors suitable for use at 400°C has been developed at the request of the Railway Development and Standards Organisation. We have asked them to indicate their requirements so that we can undertake manufacture.

DPEC/ Piezoelectric PP/5 Transducers.

A defence organisation is being supplied regularly disc type Lead zirconate transducers. They have asked for cylindrical transducers which is under development.

Code No.	Project	Progress	Project Team	Reference

A piezoelectric filter to resonate at I.F. frequencies has been developed which can replace I.F. transformers. The present I.F. transformers use litz wire and ferrite cores. The litz wire is imported. The ceramic filter will be completely indigenous and will be cheaper with better characteristics. We have also supplied piezoelectric transducers of required shapes and sizes to CEERI, Pilani who are working on various acoustic devices.

Manufacturing and Trading Account For The Year D.P.E.C. UNIT

(In Rs.) 2,05,639·32	2,05,639-32	* 59,541.79		61,176-86	3,92,504.27	92,937.95		92,937-95	
Ending 31-3-1966 (In Rs.) 1,961-32 By Cost of Production 5,089·00 8,589·00		By Sale By Stock By Worlf in Process	Antenna Rods 41,176.86	Rejected Kods of 15,000-00 Last Year:		By Gross Surplus			
Ending (In Rs.) 71,961-32 55,089-00 78,589-00	2,05.639.32	26,787.00	67,140.00	92,937.95	3,92,504:27	10,306.08	4,672.28 6,124.78 2,976.09 68,858.72	92,937-95	
57 Tonnes)		29.640.00				3.119.79	1,552.49		Designation of the second seco
To Raw Material: (13:57 Tonnes) To Labour To Overheads		To Completed Stock as On 31st March, 1965: To Work in Process as	On 31st March, 1965: To Cost of Production	To Gross Surplus		To Packing To Freight and	Forwarding To Nsic Commission To Sales Tax To Net Surplus		N.B.

Rejected rods of the previous years were to the tune of Rs. 37,590/-, 60% of its value has been written off this year manufacturing account as per DPEC Sub-committee decision dated 18th February 1986. Therefore, 40% of its value i.e. Rs. 15, 000/- has been carried forward and Rs. 22,500/- has been written off.

GLASS TECHNOLOGY UNIT

During the year under review the unit continued its manifold activities. Besides the usual programme of supply of standard type of scientific glass apparatus such as ground glass joints, various types of standard assemblies, simple and high vacuum stopcoks, distillation bends and distillation heads, the following specialised glass wares were fabricated and supplied to the Universities and research organizations

- 1. Molecular weight apparatus.
- 2. Mercury filling equipment for filling clinical thermometers which can fill in 2,000 to 2,500 thermometers in each operation.
- 3. Quartz discharge tube and other equipment from silica.
- 4. High vacuum stopacocks upto vacuum of 10-6 hg. mm.
- 5. High vacuum system for the distillation, vacuum evaporation as well as high vacuum system for vacuum valve degassing.
- 6. McLeod gauges and vacuostats, etc.
- 7. Oil and mercury diffusion pumps for high vacuum.
- 8. Oil distillation and fractionating column.
- 9. Tilting funnel high temperature fractionating column.
- 10. Ultra high vacuum apparatus for University of Delhi.
- 11. Special glass assemblies for scientific workers.
- 12. Oil estimation and chromatography apparatus.
- 13. Rotating concentric tube.
- 14. Vacuum jacketed column.
- 15. Spinning hand rectifying column.
- 16. Repair of H.T. Kenotran valve.
- 17. Chromatography equipment.
- 18. Micro determination apparatus for Alkosyl group.
- 19. Methoxyl group determination apparatus.
- 20. Mercury diffusion high vacuum system for mercury filling in thermometers.

New activities:

A large number of 6-phase and 3-phase mercury arc glass rectifier bulbs were reconditioned and put into operation.

We have successfully developed a technique for the fabrication of glass rectifier tube for X-ray equipment.

SALES.

Sales during the year: Rs. 1,58,163.00

Training demonstration.

One UNESCO trainee from Pakistan has undergone training in glass blowing techniques.

One traince from J & K University is undergoing training in glass technology unit in the field of glass blowing techniques.

Demonstration about the sealing of volatile explosive in the ampoules was given to Dr. Grover of Defence Laboratories, Gwalior and Mr. Mitra, a glass blower from Defence Science Laboratory, Delhi.

Technical advice/consultancy

Following firms were given technical advice:

- Hicks Thermometers, Mussoorie. The firm has been advised for the manufacture of clinical thermometers, industrial thermometers and chemical thermometers as well as thermometers with standard joints. Glass Technologist is a technical consultant to the firm.
- 2. **Hi-Tech. Precision Factory, Dholpur:** A Government of Rajasthan enterprise. The firm has been advised for the proper functioning and setting up of machinery.
- National Syringes, Ambala. The firm has been advised in the manufacture of medical syringes.
- 4. Jain Tube Company, Ghaziabad.
- Lakshmi Udyog Mandir, Ambala. This firm has been advised for the manufacture of syringes.

APPENDIX VII

WORKSHOP

During the year under review the Workshop executed 2410 work orders. The major jobs are listed below.

- (a) 3,000 kgm. calibrating unit.
- (b) Ice shaving machine.
- (c) Variable speed gear.
- (d) Rocket pay load rack.
- (e) Parabolic disc. antannae 18'.
- (f) Optical bench slides.
- (g) A conditioning unit.
- (h) Gear box.
- (i) Cooling plates and guarded hot plates.
- (i) Photo-elastic bench.
- (k) Abrasion testing machine.

A number of design jobs were carried out by the Drawing and Design section. The following are the important ones.

- (a) Lifting arrangement for Desicator.
- (b) Universal tilting stage.
- (c) Oil diffusion pump.
- (d) Hopper for electronic counter.
- (e) Moss Bauer apparatus.
- (f) Endless belt conveyer unit.
- (g) Calibration unit for strainmeter.

The following jobs were carried out for other institutions.

.Tob

Institution

- (1) Drying machine
- (2) Engraving names of the members of Parliament
- (3) Fixing damaged blobe box
- (4) Glass breaking device
- (5) Welding of gear box and cover plates

INSDOC (CSIR)

A.E.Eng. III CPWD., New Delhi.

IARI, Dept. of Botany, N. Delhi.

--do--

Agricultural Engineering, IARI, New Delhi.

(6) Repair of microscope Head of Dept. of Entomology, LARI, New Delhi. (7) Empiler nut etc. Publication Directorate. (CSIR) (8) Fabrication of 15 feed AHO, Signal Regt. DHW, hole punch New Delhi, (9) Fabrication of thin Director, National Diary layer applicator. Research Karnal. (10) Magnet with moving Mr. V.P. Lal, 75 Daryagani, coil Delhi. (11) A deep sea coring bit Ind. Ocean Expedition Unit (CSIR) (12) An airflow nozzle M/s. Asiatic Automotive Engineering Co., New Delhi (Defence) Institute of Armament Studies (10) A crystal holder (Defence) (14) Fabrication of parts Signal Unit, Army Headquarof teleprinters ters. (15) To cast 43 lead Atomic Mineral Department. bricks (16) Fabricate 20 spares Army Headquarters Signal tape feed mechanism Unit. (teleprinter) (17) Repairing of relay coil CSIO, New Delhi (CSIR) Dept. of Chemistry, Gorakh-(18) Stainless steel apparatus pur University.

(19) Modification of stamp emitting machine

(20) Repair of the gear boxes of the conveyer belt

(21) Rotating concentric tube distilling column

A.D.G. (R&D) P&T) Board, New Delhi-

Delhi Air Testing Office Safdarjang, New Delhi.

RRL, Jorhat (CSIR)

The following old machines were overhauled, repaired and supplied to the Ministry of Rehabilitation for training purposes at Refugee centres:

(a) Shaper machine one. (b) Milling machine one.

APPENDIX VIII

LIBRARY

The total number of Additions to the Library during the period-1t April 1965 to 31st March 1966 is 1479.

The total number of accessioned publications in the Library upto 31st March 1965 was 53866.

APPENDIX IX

PATENTS FILED

- 1. Improvements in or relating to adjustable slit system for optical apparatus —Das S.R. and Parthasarathy s.
 - 2. An improved design for recording sky scanner by Das S.R. and V.D.P. Sastri.
 - 3. Complete specifications of the Indian Patent No. 99523 dated 15-5-1965 entitled "A method for heat storage and/or heating of fluids with special reference to solar energy utilization were filed on 3-1-1966.
 - 4. A patent on "Broad-band dielectric loaded E-plane ferrite resonance isolator" for microwave applications has been filed.
 - 5. Time lag testing equipment for clinical thermometers.
 - 6. Thermometer cage.
 - 7. Ice Point Equipment.
 - 8. A process for maunfacture of ink for job printing, stencilling, finger printing or the like compositions. (Ind. Patent No. 93482).

 Mr. Verma M.R. Rai J. and Puri V.D.

Patent accepted and sealed

1. Hardening Gadget for small tools —Ind. Pat. 95183.

APPENDIX X

SPONSORED SCHEMES

- (i) The work on Silver Graphite Relay Contacts was undertaken for the Railway Board.
- (ii) A Scheme for Development of equipment for Large Scale Testing of Clinical Thermometers has been undertaken at the request of I.S.I
- (iii) Survey of Indian Mineral Wools with regard to densities during use —I.S. I.
- (iv) New method for finding thermal conductivity of heavy concrete
 Rajasthan Atomic Power Project.
- (v) Cockpit illumination studies -DTD & P (Air).
- (vi) Determination of photometric characteristics of rough service lamps for use in traffic signals —sponsored by I.S.I.
- (vii) Study of F-layer effects with doppler fading technique sponsored by National Bureau of Standards, U.S.A. under PL-480 scheme.
- (viii) Determination of physical properties of and irradiation effects on Ionic Crystals and Semi-Conductors with a view to develop more useful Solid State devices PL-480 scheme.
- (ix) "Crystal Growth and Imperfections" PL-480 scheme.

APPENDIX XI

PUBLICATIONS

- A:1 Pancholy M. and Bindal, V.N. Transmission Loss Studies in Granular Materials, Acustica 17, 51 (1966).
- A:2 Pancholy, M. Chhapgar A.F. and Devinder Singh, Acoustics of Tagore Theatre, Chandigarh, Indian Concrete Journal, 39, 474, (1965).
- A:3 Pancholy, M. Singal S.P. Determination of Physico-Chemical Constants of Electrolytic Solutions from Ultrasonic Measurements, Jour. Sci. and Industr. 3, 238, (1965).
- A:4 Pancholy, M. Singal S.P. Relaxation Phenomenon and Chemical Kinetics in Chemically Reactive Media, Jour. Sci. and Industr. Res. 24, 462 (1965).
- A:5 Pancholy M. and Saksena T.G. Ultrasonic Relaxation in Aqueous Mixture of Urea with Enzyme Urease Journal of Physical Chemistry Communicated.
- A:6 Pancholy M. and Saksena T.V. Ultrasonic Study of Esterfication Equilibria Jout. Phy. Soc (Japan)
- A:7 Pancholy M. and Bindal V.N. Acoustical Propagation Parameters of Dry Sand. Indian Journal of Pure and Applied Physics, JSIR.
- A:8 Pancholy, M. Chhapgar A.F. and Khanna R.K. Performance Characteristics of Warning Bells, I.S.I. Bulletin. 18, 226 (1966)
- AC:1 Verma M.R. and Rai J. Identification of dyes in various types of inks by Thin Layer Chromatography. Submitted American Ink Maker.
- AC:2 Verma M.R. and Rai J.—Thin Layer Chromatogryphy of Inorganic ions—Part I. Separation of Copper, Cobalt, Nickel, Zinc and Cadmium as their thiocyanate complexes. Submitted: International Journal of Chromatography.
- AC:3 Verma M.R. and Agarwal K.C.—Analytical application of o-Mercapto benzoic acid—Part I. Gravimetric estimation of bismuth and silver. (Submitted: Z. and Chem.)
- AC:4 Agrawal K.C. and F.E. Beamish—Fire assay collection of Iridium by copper. Z. and Chem. (1965), 265 211.

- AC:5 Bhuchar V.M. and Sen. D.—Saleya Balsam as a substitute for Canada Balsam. Submitted J. Sc. Instruments.
- AC:6 Safeguarding of consumer's interest (value of mandatory use of certification meeting). Verma. M.R. 9th I.S.I. Convention, Bangalore (1965).
- AC:7 A rapid method of determination of minor quantities of iron in Nickel—A tool for quick preshipment inspection of goods of commerce. Bhuchar V. M. and Kukreja V.P. 9th I.S.I. Convention Bangalore (1965).
- Elect: Sharma S.K.—Measurement of pressure in high and ultra high vacuum regions using ionisation gauges, Part I—Hot cathode gauges, J. Sci. and Ind. Res. 24, 277 (1965).
- Elect:2 Parshad, R. Suri S.P. and Singh T—A highly stable multidecade frequency divider. Jour. of Inst. Tele. Com. Engrs., 11, 361 (1965).
- Elect:3 Chandra, K. Parshad R. and Agarwal V.K.—Broadbanding of E-plane resonance isolators by dielectric loading, J. Inst. Tele Comm. Engrs, 11, 468, (1965).
- Elect:4 Chandra, K. Parshad, R Mohanty N.M. and Agarwala V.K.— An Experimental 3-port circulator for X-band, J. Inst. Tele. Comm. Engrs. 11, 531 (1965).
- Elect:5 Parshad, R. Chandra, K. Mohanty N. and Kumar, R.C. Parallel Operation of reflex klystrons at locked frequency J. Inst. Tele. Comm. Engrs. 11, 402, (1965).
- Elect:6 Pal B.K.—YO Resonance and KN S-wave T=0 Scattering length, Nuovo Cimento, 36, 1392, 1965.
- Elect:7 Pal B.K.—Scattering near Threshold. Nuovo, Cimento, Feb. 599, 1966.
- Elect:8 Parshad. R. Suri S.P. and Singh T.—A digital readout for transistor decade counter, J. Inst. Tele. Comm. Engrs. 12, 25, 1966.
- Elect:9 Parshad, R. Chandra, K. Kumar, R.C. Bhagyalaxmi, K. Arora T.R. and H.M. Bhatnager—Electroforming of wave-guide components, Jour. I.T.E., 12, 41, 1966.
- Elect:10 Parshad, R. Suri S.P. and Singh T.—A technique for decade counting with binary scalers, Electron, Eng. 38, 256, (1966).
- Elect:11 Suresh Chandra, Vasisht, S.C. Parshad, R-MUO requirements of transistorised community radio receivers, ISI Bulletin, 18, 192, 1966.

- Elect:12 Dube, D.C. Parshad R. and Yadav R.S.—Determination of dielectric constant of liquid air at microwave frequencies, Ind. Jour. of Pure and Appl. Phys. (to be published).
- Elect:13 Parshad, R. Mehta S.C.—Effect of magnetic field on V-1 characteristics of solid state diodes, Ind. Journal of Pure and App. Physics (to be published).
- Elect:14 Verma, B,S. Sharma, S.K. Parshad R. and Malhotra G.L.—A tellurium TFT transistor and effect of heating on its operation, Ind. Jour. Pure and App. Physics (to be published).
- Elect: 15 Sharma, S.K. Verma B.S.—Fabrication of Indium antimonide film—Ind. Jour. of Pure and App. Phys. (to be published).
- Elect:16 Sharma, S.K. Ind. Jour. of Pure and App. Physics—Measurement of pressure in high and ultra high vacuum region using ionization gauges—Part 2, Cold Cathode Gauges, Ind. Jour. of Pure and App. Physics (to be published).
- Elect:17 Parshad R. and Suri S.P. A binary—quinary decade counter using resistance logic, Electron Eng. (to be published).
- Ecy: 1 Dhar R.N. and Das S.R.—Transmission of Indian Mica between 300 and 1000 mμ and its visual classification, Nature, January 8, 1966.
- Ecy: 2 Mital P.K.—The paper "Investigations on the effects of r-irradiation on perspex" by Kaushal, Thampy, etc. of (Shri Ram Institute of Industrial Research) Chemical Age of India Vol. 16, No. 7, July 1965, carries results of an extensive study of the Dielectric Loss Factor measurement made.
- HP: 1 Khanna M.L.—Utilisation of solar energy (a talk), Proc. Symp. on "Arid Zone Problems", Defence Laboratory, Jodhpur (1964) p.37—41.
- HP: 2 Khanna M.L. Problems of arid regions Sun at Work, 10 (2), 8 (1965).
- HP: 3 Khanna M.L. and Mathur K.N.—Sun at Work, 10 (3), 14(1965).
- HP: 4 Khanna M.L.—Problems of arid zone, J. Sci. and Indstr. Res. 24, 353 (1965).
- HP: 5 Khanna M.L.—Problems of arid zone (a review) Sun at Work, 11 (1), 14 (1966).
- IP: 1 Chari S.S.—A simple method for determining thixotropic properties of Materials; of Indian Jour Tech. 3, 368 (1965)
- IP: 2 Chari S.S.—Validity of eyring flow model for green carbon rods; Ind Journal Tech. 3, 69 (1965)

- IP: 3 John P.T.—Battery Separators, Batteries 19, 827. (1965).
- IP: 4 John P.T.—and Sekhon R.S. Similarity correlations between vapour pressure and adsorbed moisture in porous systems. Ind J. Tech. 4, 75 (1966)
- IP: 5 John P.T. and Sekhon R.S.—A simple apparatus for adsorption studies, Ind J. Tech. 4, 78 (1966)
- ET: 1 Chari M.S.R.—Exchange interactions in dilute Ag-Mn alloys at helium temperatures; Phisica Status Solidi (Germany), 9, 103, (1965).
 - LT: 2 Chari M.S.R. and Sundaram R.—Phonon-scattering co-efficients in certain alloys at low temperatures, Phys. Kondens Materie, (Zurich), 4, 1, 1965.
 - LT: 3 Singh N.N.—Suggestions for speeding up of standards, 1Xth ISI Convention, Bangalore, (1965) ISI Bull., 18, 62 (1966).
 - OPT:1 Das S.R.—Comparative Evaluation of the Colour Matching Functions, J. Opt. Soc. Am. 55, 1309 (1965).
 - OPT: 2 Das S.R. and Dandawate V.D.—Periodic Fluctuations in Spectral Discharge Lamps, Ind J.Pure and Appl. Phys., 3, 489 (1965).
 - OPT: 3 Das S.R. and Dandawate, V.D. Growth and Decay in Mercury Discharge Lamps, Ind J.Pure Appl. Phys. 4, 75 (1965).
 - OPT: 4 Vaidya W.M. and Dandawate V.D. A Study in high Pressure Mercury Discharge Lamps, J.Opt. Soc. Am. (communicated).
 - OPT: 5 Das S.R.—Recognition of Signal Colours by a Different set of Colour names: J.Opt. Soc. Am. (accepted).
 - OPT: 6 Sastri V.D.P. and Das S.R.—Spectral Distribution and Colour of North Sky in Delhi—J. Opt. Soc. Am., (accepted).
- OPT: 7 Sen D. and Puntambekar P.N.—Series Interferometer, Fringe Irradiance Distribution, J. Opt. Soc. Am. 55, 192 (1965).
 - OPT: 8 Joshi, K.C. Sastri V.D.P. and Parthasarathi S.—Absolute transition probabilities, oscillator strength and electronic transition moment of first negative system of GO—J. Q. S. R. T. (accepted).
 - OPT: 9 Joshi K.C.—Vibrational Transition probabilities and r-centroids for C-X system of N₂ Proc. Phys. Soc. 87, 989 (1966).
- OPT: 10 Joshi K.C.—The forbidden bands of the a'-x system of nitrogen —J. Atmos-Terrs. Phys. (accepted).

- OPT: 11 Joshi, K.C. Parthasarathy, S. and Sastri V.D.P.—Vibrational transitional probabilities of the first positive system of N₂—J. Q. S.R.T. (Accepted).
- OPT: 12 Parthsarathy, S. Sastri V.D.P. and Joshi K.C.—Electronic transition moments variations in CN violet system, JQSRT (accepted).
- OPT: 13 Sastri V.D.P.—Electronic transition moment and effective vibrational temperature of A10—JQSRT (communicated).
- OPT: 14 Joshi, K.C. Relative transition probabilities and r-centroids for E'-X syssem of nitrogen. JQSRT (communicated).
- OPT: 15 Joshi K.C.—Effect of isotope substitutton on the relative band strength and r-centroids of the second negative system of N₂. Can. J.Phys. (communicated).
- OPT:16 Singh R.G.—Thin films without substrate—J. Sci. Ind. Res. (accepted).
- OPT: 17 Singh R.G.—Colour designation of thin films of silver. Proc. Phys. Soc. Japan (communicated).
- OPT: 18 Singh, R.G. Colour of Michelson Fringes—Optica Acta (communicated).
- OPT: 19 Das S.R. and Sastri V.D.P. A recording sky scanner, J. Sci., Instrum. 42, 309 (1965).
- OPT: 20 Sen D. and Puntambekar P.N.—An Inverting Fizeau Interferometer, Optica Acta, 12, 137 (1965).
- OPT: 21 Sen D. and Puntambkar P.N.—Shearing interferometers for testing corner-cubes and right angle prisms—Applied Optics (accepted).
- RC: 1 Ramanamurthy, Bh. V. Roy A.K. and Biswas K.R.—Radar echo intensities below bright band, J. Atmospheric Sciences, 22, 91,1965.
 - RC: 2 Kapoor, R.K. Kanuga, K.K. and Ramana Murthy Bh. V. Lunar influence on precipitation, India. J.Pure and Applied Physics, 3, 64 (1965).
 - RE: 3 Sekhon R.S. and Ramana Murty Bh. V.—Some studies on atmospheric particulate, Ind. J.Met. and geophys. 16, 201 (1965).
 - RC: 4 Ramana Murty Bh. V.—International Conference on Cloud Physics. J.sci. and industr. Res. 24, 561 (1965).

- RPU: 1 Aggarwal S.—On the formation of the FI and F2 layers". Indian J. Pure and Applied Phys. 3, 200, 1965.
- RPU: 2 Chandra S.—Plasma diffusion in the ionosphere, RPU. Sc. Rep. No. 22, June 15, 1965, J.Atmos. Terr. Phys. 27, 1159, 1965.
- RPU: 3 Mitra, A.P. Subrahmanyam C.V. and Jain V.C.—Multifrequency riometers and SID analysis, Presented at Symposium on Radio Astronomical and Satellite Studies of the Atmosphere, Boston, USA, Oct. 1965.
- RPU: 4 Mitra A.P., Subramanyam G.V. and Karabin M.—Statistical characteristics of sudden ionospheric disturbances, RPU., Sc. Rep. No. 19, Feb. 15, 1965.
- RPU: 5 Mitra A.P.—A comparative study of solar flare X-ray measurement from satellites and sudden ionospheric disturbances, presented at COSPAR meeting, Buenos Aires, May, 1965.
- RPU: 6 Mahajan K.K.—Electron distribution in the ionosphere over Delhi, RPU. Sc. Rep. No. 25, Dec. 15, 1965.
- RPU: 7 Narasinga Rao, B.C.—Control of equatorial spread F by the F-layer height. RPU. Sc. Rep. No. 25, Dec. 15, 1965.
- RPU: 8 Saha A.K. and Mahajan K.K. Ionospheric effects of nuclear explosions, Pt-I, Low altitude explosions, RPU Sc. Rep. No. 18, Dec. 15, 1964, J.Pure and Applied Phys. 3, 433, 1965.
- RPU: 9 Saha A.K. Mahajan K.K.—Ionosphertc effects of nuclear explosions, Pt.II—High altitude explosion, RPU. Sc. Rep., No. 20, Mar. 15, 1966.
- RPU:10 Somayajulu, Y.V. Tyagi T.R. and Bhatnagar V.P.—Upper F-region profiles during low solar activity derived from observations on Faraday fading of satellite transmissions, Space Research, 5, 641, 1905.
- RPU:11 Somayajulu Y.V. and Tyagi T.R.—Ionospheric electron content and its variations from Faraday fading of S-66 transmissions, presented at Symposium on Radio Astronomical and Satellite Studies of the Atmosphere, Boston, U.S.A. Oct. 1965.
- RPU: 12 Sarma N.V.G. and Joshi M.N.—A solar radiometer at 2000 Mc/s, RPU Sc. Rep. No. 21, June 15, 1965.
- SSP: 1 Jain S.C. and Sootha G.D.—Electronic Conduction in Additively colored KCI Crystals, J. Phys, Chem. Solids 26, 267 (1965).
- SSP: 2 Jain S.C. and Parashar D.C. Ionic Conductivity of Cobaltactivated Sodium Chloride Crystals, Indian J.Pure Appl. Phys. 3, 154 (1965).

- SSP: 3 Jain S.C. and Mehendru P.C.—Evidence of different types of F centers from thermo-luminescence studies in X-irradiated alkali halides.I.Highly Pure KCI crystals, Phys. Rev.A. 140 (No. 3A) 957 (1965).
- SSP: 4 Jain, S.C. Jain V.K. and Sootha G.D.—Electrical Conductivity due to M and Colloidal Centers in Additively colored Zone Refined Potassium Chloride and Pottasium Bromide Crystals. Presented at the International Symposium on Color Centers in Alkalı Halides held at University of Illinois, 11-13 October 1965. Abstract published in the book of Abstracts of the Conference.
- SSP: 5 Jam S.C. and Mehendru P.C. Thermoluminescence and two stage Coloration in X-Irradiated Zone Refined Pottassium Chloride Crystals.

 Presented at the International Symposium on Color Centers in Alkali Halides held at University of Illinois, Urbana, Illinois, 11-13 October, 1965. Abstract published in the book of Abstracts of the Conference
- TP: 1 Mohan G.—Regge-Pole Kinematics, Nuovo Cim. 35, 284 1965.
- TP: 2 Mohan G. and Tyagi T.K.—Multiple Channel Bootstrap Nuovo Cim. 36, 291 (1965).
- TP:3 Mohan G. and Agarwal S.C. Large Spin Propagators and their Ambiguity, Nuovo Cim. 37, 430 (1965).
- TP: 4 Sen P.—Meson Mass Resonances, Nuovo Cim. 38, 624 (1965).
- TP: 5 Bimla Booti and Jain RK—Collisional Damping of Transverse Plasma Oscillations, Physics of Fluids, 8, 2080 (1965).
- TF:6 Mani H.S. Gyan Mohan and Pande L.K.—R. Violation and Electromagnetic Interactions, Phys. Rev. 140, 1584 (1965).
- TP: 7 Agarwal S.C.—Dynamics of the Y* 05 (1815) MeV) KN Resonance, Phys. Rev. 141, 1325 (1966)
- TP: 8 Bimla Booti—Landau Damping of Hydromagnetic Waves, (Annals of Physics) to be published.
- TP: 9 Bimla Booti and Trehan S.K.—Effect of Coulomb Collision on Contrastreaming Plasmas (Annals of Physics) to be published.
- TP: 10 Mani, H.S. Gyan Mohan, Pande L.K. and Virendar Singh, SU (n) Crossing Matrices in Baryon. Meson Scattering (to be published in Annals of Physics).
- TP: 11 Gupta S.N. and Pande. L.K.—S-wave Baryon-Baryon Scattering in Broken SU (3), (To be published in Phys. Rev.).

- TP: 12 Mani, H.S. Gyan Mohan and Pande L.K.—Bootstrap Possibilities of 70-plet of SU (6) (To be publiseed in Nuovo Cimento).
- TP: 13 Agarwal S.C.—Analysis of KN Scattering by Exact N/D Method (to be published in Phys. Rev.)
- TP: 14 Meson-Baryon and Baryon-Baryon Scattering in Broken SU (3), in an w-o Mixing Model (To be published in Nuovo Cimento).
- TP: 15 Mani, H.S. Gyan Mohan and Pande L.K.—Axial Vector Coupling Constant Renormalisation in β—Decay.
- TP: 16 Sen P.—Origin of SU (3) Symmetry, Am. J. Physics, in course of publication.

APPENDIX XII

ISI MEETINGS

Name of the	Meeting Attended	Date &
Scientist		Place
R.K. Tandon	(i) Electric Fan Sectional Committee ETDC-5.	26th April 1965 at Delhi.
	(ii) Electrical Appliances and Accessories Sectional Commit- tee ETDC: 7 and	From 11th to 17th August,
	(iii) Light Electrical Appliances. ETDC 7:1.	1965. Madras.
	(iv) Standing Working Committee (Electro-Technical) SWCET.	22nd September ISI, New Delhi.
	(v) Instruments Sub - committee ETDC 6: 2	24th and 25th November 1965 at Bombay.
	(vi) Electrical Appliances Sectional Committee ETDC 43 and	28th to 31st March, 1965 at
	(vii) Panel for revision of IS 302.	Bombay.
T.R. Gopala- swami Iyangar	(i) Fountain pens and Ball Point Pens Sectional Committee CDDC: 16.	23rd April 1965 at Bombay.
	(ii) Fountain Pens and Ball Point Sectional Committee CPDC 16 and	17th and 12th December 1965 at I.S.I. New
	(iii) Its sub-committee.	Delhi.
K,S, Sharma	(i) Sectional Committee ETBDC- 9.	19th 20th and 21st April 1965 at Bombay.
	(ii) Electrical Lamps and Accessories Sectional Committee ETDC 23.	29th November to 3rd December 1965 at Bombay.
	(iii) Illuminating Engg. and Lifts Sectional Comm. ETDC 9 and	22nd to 24th Feb., 1966 at

Name of the Scientist	Meeting Attended	Date & Place
	(iv) In Joint Session with 2nd meeting of the Panel.	Calcutta.
Prem Prakash	(i) Glass Syringes Sub-Committee CPDC 12: 1	15th July 1965 at Bombay.
	(ii) Medical Glass Instruments and Appliances Sectional Committee and its Sub-Com- mittee.	11th to 18th December 1965
	(iii) Engg. Materials Sectional Committee.	at Bangalore.
	(iv) Screw Threads and Sectional Committee and its sub-committee.	
	(v) Taximeter Sub - committee EDC 41:3.	1st February, 1966 at Poona.
	(vi) Laboratory Glassware and Related Apparatus Sectional Committee EDC 33.	From 25th to 27th Aug. 1965 at Bombay.
Dr. M. Pancholy	(i) Acoustics Sectional Committee-ETDC-27.	December 31'65
	Panel on Acoustic Terminology ETDC. 27-P.3	January 1, 1966 Delhi
	(ii) Panel on Acoustics Terminology ETDC. 27-P.3	F e b. 28'65 - Delhi
	$ \begin{array}{c} (iii) \ \ {\rm Acoustics\ Sectional\ Committee} \\ {\rm ETDC\text{-}27} \end{array} $	March 1 and 2. 66 - Delhi.
	(iv) Acoustic and Heat Insulation Sub - Committee BDC. 12-5	3 - 6 - 65 and 7 - 12 - 66
M.R. Verma	Meeting of CDC 1	at Delhi in April,
M.R. Verma and V.M. Bhuchar	The 9th Convention and presented one paper each to the Convention.	Bangalore in December, 1965
V.M. Buchar	Meeting of CDC 1:1 and of CDC 1	Delhi in April, 1966.
V.D. Puri	Meeting of CDC 13	Madras in November 1965.

Water to the same of the same	The state of the s
Name of the Scientist	Meeling Attended Date & Place
T.D. Bansal	(i) Thermometers Sub - Com- mittee CDC 33: 2 and On 23rd and 24th August, (ii) Sectional Committee CDC 33. 1965. 26th and 27th Aug., 1965 at Bombay.
	(iii) Thermal Insulating Materials Sectional Committee CDC 17th to 21st Jan., 37:1 1966 at Madras.
	(iv) CDC 37: 2
	(v) CDC 37
G.D. Joglekar	(i) Building Material and Components Sectional Committee, BDC-31 23rd September 1965 at Dehradun.
Dr. B.K. Agarwal	(i) Method of Physical Tests Sectional Committee DMDC: 3 Sept., 27th and and 28th at Calcutta
	(ii) Non-Destructive testing Sec- (1965). tional Committee.
V.D. Puri	(i) Inks and Applied Products 24th and 25th Sectional Committee CDC: Sept., 1965 at Madras.
	(ii) Inks and Allied Products Sectional Committee CDC-13 Nov., 1965 at Madras.
C.V. Ganapathy	(i) Environmental Testing Procedures Sectional Committee September 1965 at Bombay.
Dr. M.L. Khanna	(i) Lubricants, Hydraulic Fluids, 15th to 16th
	(ii) Lubricating Oils and Petro-Sept., 1965 at leum Waxes Tests, CDC 29: Bombay.
M.K. Das Gupta	(i) Bicycles Sectional Committee 29th October, EDC 26 1965 at Bombay.
	(ii) Sluice Valves Sub-committee. 28th December, 1965, at Calcutta.
N.N. Singh	(i) Building Materials and Com- ponents Sampling Sectional 1965 at Dehra- Committee EDC: 31.

Na	me	of	thc
S	cie	nti	st

Meeting Attended

Date & Place

	MISCELLANEOUS MEETINGS	
Dr. Pancholy (Convener)	(iii) Sub-Committee approved by the Ministry of Home Affairs to advise on Sirens.	Nov. and Dec.'65 Three meetings in Delhi.
Dr. Pancholy (Member)	(iv) National Committee of the U.S Education Foundation in India for Selection of candi- dates for scholarships.	
Dr. A.P. Mitra	1. Third General Assembly of the International Quiet Sun Year.	20.3.65 to 3.4.65 Madras.
	2. COSPAR (Committee on Space Research) Assembly.	10-21 May, '65 Buenos, USA
	3. Symposium on Radio Astronomical and Satellite Studies of the Atmosphere.	
	4. Cosmic ray symposium at Atomic Energy Commission.	12-15 Dec., '65 Bombay.
	5. Meeting of INCOSPAR (Indian National) Committee on Space Research).	18th Dec., '65 Trivendrum.
	6. Radio Research Committee meeting.	9-10 Feb., '66 New Delhi.
	7. Indian National Committee on IQSY meeting	10th February,' 66 New Delhi.
Dr. Pancholy	(i) Advisory Panel of Central Building Research Institute, Roorkee.	10th Nov '66 Roorkee.
(member)	(ii) Conference All India Workshop on Speech and Hearing	4th April, 1966 to 6th April '66 Vellore.
Prem Prakash	(i) Meeting of the Committee to draw up a syllabus for ad- vanced training of Senior Inspector of Weights and Measures (Ministry of Com- merce).	11th Nevember, 1965, Poona.

G.D. Joglekar

(i) Meeting of the Research 3rd December Design and Standards Orga-nisation. (Ministry of Railways).

APPENDIX XIII

FOREIGN DEPUTATIONS

Dr. Y.V. Somayajulu

Visited USA from 27th May to 31st October, 1965 for carrying out tests with the Wallope station scientists on the basis of new techniques developed in the NPL for Rocket Borne experiments and fabrication of pay-loads in connection with the above projects. Local expenses were met by the USA Government

Dr. Bh.V. Ramanamurty,

Visited Japan for attending the International Conference on Cloud Physics in Tokyo and Sappro (Japan) and also the meeting of the International Association of Meteorology and Atmospheric Adhoc Committee for Cloud Physics and Cloud Modifications at the Nagoya University, Japan from 22nd May to 8th June, 1965.

Dr. A.P. Mitra.

Visited Bonn (W. Germany) to attend the 5th Meeting of the Inter-Union Commission on Frequency Allocations for Radio Astronomy from 12th to 13th January 1962. Visited Buenos Aires (S. America) to attend the 8th Planary Assembly of Committee on Space Research and 6th International Space Science Symposium. The entire expenses were met by the International Council of Scientific Union and INGOSPAR.

For attending the Third General Assembly of International Quiet Sun Year held at Madrid from 20th March to 3rd April 1965, expenditure on travel was incurred out of PL-480 grant and the subsistence abroad met out of International funds.

Dr. S.C. Jain.

Visited USA (Brbana) Illinois from 11th to 13th October, 1965 to participate in the Symposium on Colour centres in Alkali Halides; also visited NBS, Washington for one week.

Visited Russia under the Soviet Cultural Exchanges Programme to acquaint himself with the recent advances in Physics with emphasis on super-conductivity, etc.

Visited West Germany at the invitation of the German Academic Exchanges service to visit Scientific and Academic Institutes, for 3 Weeks; also visited NPL Teddington, for one week.

Visited Boston (USA) to attend the symposium on Radio Astronomical and Satellite studies of the Atmosphere October, 1965.

Visited Pennsylvania State University as a consultant to the University, USA November, 1965.

Dr. A.R. Verma

Dr. A.P. Mitra

APPENDIX XIV

APPOINTMENTS AND PROMOTIONS

- Dr. A.R. Verma took charge as Director, National Physical Laboratory with effect from 26-5-1965.
- 2. Drs. A.P. Mitra and S.C. Jain were promoted as Scientists 'F' on merit basis with effect from 9-9-1965.
- 3. Dr. B.K. Agarwala was selected as Scientist 'E' with effect from 5-3-1966.

APPENDIX XV

HONOURS AND AWARDS

- 1. Shri V.N. Bindal, Scientist 'A' was awarded the degree of Ph.D. by the Delhi University.
- Dr. A.R. Verma, NPL was awarded the Bhatnagar award for the year 1964.
- 3. Shri B.C. Narasinga Rao, was awarded the degree of Ph.D by the Andhra University, Waltair.
- 4. Shri K.K. Mahajan, was awarded the degree of Ph.D. by the Banaras Hindu University, Banaras.
- 5. Dr. A.P. Mitra was appointed as one of the editors for the
 - (1) Journal of Atmospheric and Industrial Research, England;
 - (2) Electronics letters, England;
 - (3) Journal of the Institution of Telecommunication Engineers, India.

APPENDIX XVI

GUEST WORKERS

Institution	No.	Placement-Div.
Banaras Hindu Universtity, Varanasi.	2	Electricity
-do-	2	Electronics.
Madras Instt. of Techgy. Madras.	5	_do_
Thappar Engineering Instt., Patiala	3	—do—
Delhi College of Engg., Delhi.	2	_do_
J.K. Institute of Applied Physics, Allahabad.	2	_do_
Birla College, Pilani.	2	_do_
Lady Hardinge Medical Hospital, New Delhi.	1	_do_
University of Roorkee.	1	—do—
University of Saugar.	2	Optics.
S.D. College, New Delhi.	1	S.S.P.
		(Solid State Physics)
Dyal Singh College, New Delhi.	1	_do_
Hindu College, Sonepat.	1	—do—
Central Building and Research Institute, Roorkee.	1	—do—
Osmania University, Hyderabad.	1	_do_
Defence Science Lab., Delhi	2	_do_
Holkar Science College.	1	_do_
D.S.B. Govt. College, Nainital.	1	Electron Microscopy
Agra College, Agra.	1	_do_
Regional Fruit Research Station, Simla.	1	Analytical Chemistry
Central Glass & Ceramic	1	Infrared Spectroscopy
Research Instt., Calcutta.		
Birla College of Engg., Pilani.	6	Workshop Practice.

APPENDIX XVII					
LECTURES	BY	VISITING	SCIENTISTS		

				-		-	Land State of State o	
		APPENDIX			Prof. Jaistram	Ohio State Univ.	Latest Research on Double Internal Bremstrahlung	23-8-65
LECTURES BY VISITING SCIENTISTS			Prof, L.S. Kothari	Delhi Univ.	Group Theory	27-8-65		
S.	Name	Institute	Subject	Da	_do_	_do_	_do_	3-9-65
No.				-	_do—	_do_	_do_	10-9-65
1.	Dr.G. Gargely		Activities of Hungarian Central Inst. for Tele-	5-3-	_do_	_do-	_do_	17-9-05
			com. and also on Fluctuations Phenomenon in $p-n$ Crystals.		Dr. T.B. Jones		Ionospheric effects of solar s-ray enhancement	8-12-65
2.	Dr. K. Davies		Some Ionospheric effects of Solar flares.	5-3-	Dr. Wein	Budapest	Lecture / Demonstra tion on Derivatograph	13-12-65
3.	Prof. W. H. Reid	Univ. of Chicago	Problems in Hydrody- namic Stability.	12-3-	Dr. P.K. Kabir	AEE Harwell	— atoms and — molecules	24-12-65
4.	_do	_do_	The Stability of Parallel Flows	15-3-	Academician I. Malecki	Poland	Interaction between acoustic and elastic fields	13-1-66
5. 6.	Dr. R.P. Wadhwa —do—	_	Microwave Tubes Plasma Physics and Its Application.	26-6- —do	Academician A,A. Abrikosov	U.S.S.R.	Theory of Semi- metals	16-2-66
7.	Mr. W.K. Clothier	Nat. Standards	Basic Electrical Standards at N.S.L.	5-7-	Prof. Stepanov	U.S.S.R.	Magnetic field at vari- ous levels in solar at- mosphere	28-2-66
		Lab. of CSIR O., Australia		13.7.	Dr. Roudina	U.S.S.R.	Quasi - Stationary model of the ionos- phere.	28-2-66
8.	Dr. S. Ranganathan	Cambridge	Field Ion Micros- copy	19.1.	Prof. W. Wiedlick	Stuttgrat	Theory of Lasers	
9.	Dr. B. Dayal	Banaras Univ	History of Determi- nation of Structure of	21-7-		University W. Germany		4-3-66
). Prof. Haymann	Univ. of Paris	NaCl Metallurgical Work		Mr. W.R. Piggot	Radio Re- search Sta- tion, Slough	the Ionosphere."	16-3-66
1(). Floi, Haymann		and the Electron Mic- roscope	4-8	The state of the s	England	Nuclear spin and	2000
1	-do-	_do_	Cathodic Sputtering and Metallographic Applications	5-8	Dr. S.K.K. Jatka	r Poona Uni Poona	y. Nuclear spin and infrared spectra	25-3-66

Date

Subject

Institute

Name

APPENDIX XVIII

LECTURES BY N.P.L. SCIENTISTS

Name	Subject and Date	Place
1. Sh. Joglekar G.D.	New Horizons in Physics on 17-7-65	Broadcast from A.I.R., Delhi.
2. —do—	Physics in Industry 11–3–66	Physics Teachers Seminar NPL, New Delhi.
3. Dr. Jain, S.C.	Results of some investiga- tions carried out in NPL— on 14-5-65	Hans Raj College, Delhi University
4. —do—	4 Lectures: Defects in Crystals—on 21-6-65 to 1-7-65	
5. —do—	4 Lectures: Solid State Physics—on 28–6–65 to 1–7–65	Banaras Hindu University Varanasi (Summer Institute)
6. —do—	2 Lectures: "Influence of Defects on the properties of Solids—on 31-7-65	I.I.T., Delhi
7do	Two Types of F-Centers 31-3-65	Leningrad University, Leningrad
8. —do—	Electronic Conductivity in Coloured Alkali Halides —on 25-4-65	Institute of Crystallography, Moscow
%. Dr. Pande, K.L.	. Symmetries in Particle Physics—March 1965	Physics Deptt., Allahabad University, Allahabad
10. —do—	on 16th July, 1965	Summer School on Theoretical Physics, Bangalore
11. Dr. Ramanatha K.G.	an 6 Lectures : Cryogenic Instrumentation and Tech-	Physics Department, Indian Institute of

	Name	Subject and Date	Place
		niques—on 15–2–65 to 22–2–65	Science, Bangalore
12.	-do-	Superconductivity and some of its Applications —on 24–3–65	The Institution of Electrical Engineers
13.	-do-	Low Temperature Physics: some Applications—on 22-5-65	Shri Ram Institute for Industrial Research Delhi
14.	_do_	Masers—23-7-65	The Institution of Telecommunication Engineers
15.	Sh. Singh, N.N.	Liquefaction of Gasses—on 9-4-65	College of Education, University of Kurukshetra
16.	Dr. Pancholy, M.	Problems in Auditorium Acoustics—May 1965	Institute of Telecom- munication Engineers
17.	Dr. Chandra, K.	Research Activities in Microwave Electronics at the NPL—on 8-4-65	Deptt. of Telecommunication Engineers, University of Roorkee, Roorkee
18.	<u></u> —do—	Microwave Ferrite Devices	Deptt. of Telecommunication Engineers, (at the National Institute of Science, Mathura Road, New Delhi
19.	—do—	Recent Advances in Microwave Tubes—5-5-66	Institution of Telecommunications Engineers, New Delhi
20.	Sh. Vasisth, S.C.	Use of Gyroscope as a Compass—June 1965	Summer School for Servosystems and Auto- matic Control Engineer- ing at University of Baroda, Baroda.
21.	Dr. Ramana- murty, Bh.V.		International Cloud Physics Conference, Tokyo
22.	Dr. Singhal, S.P.		Shri Ram Institute for Industrial Research,

	Name	Subject and Date	Place
		reactions and their Kinetics on 16-10-65	Delhi
23.	Dr. Mathur K.N.	Instrument Industry in India—on 19–8–65	National Institute of Sciences, New Delhi
24.	Dr. Mitra, A.P.	A comparative Study of Solar Flare X-ray Measure- ments from Satellites and Sudden Ionospheric Distur- bances—14-5-65	COSPAR Assembly Buenos Aires
25.	_do_	4 Lectures on Space Physics 29–5–65 to 1–6–65	Sri Venkateswara University, Tirupathy
26.	—do—	Solar XVV Radiations Measured by Space Vehicles—29-7-65	
27.	—do—	Ionospheric Research in India—15–10–65	Air Force Cambridge Research Laboratory, Bedford, Massi, USA
28.	—do—	D-region Processes— 18-10-65	Northeastern University Boston, USA
29.	—do—	Multifrequency Riometers and StD Analysis (Paper of A.P. Mitra' C.V. Subramaniym and V.C. Jain)—21-10-65	Astronomical and Satel-
30.	· —do—	Ionospheric Electron Content and its variations from Faraday Fading of S-66 Transmissions (Paper of V.V. Somayajulu and Tuhi Ram)—19-10-65	_do_
31.	—do—	D-region Photochemistry in the light of Rocket and Satellite Measurements of Solar XVV Radiations— 28-10-65	. University, USA
32-	Dr. Somayajı Y.V	olu Same results from S-66 Observations and R P U Rocket Programme-9.1.65	on Sounding Rocket

	Name	Subject and Date	Place
33.	-do-	Some Results of Space Research—17.1.65.	Karnataka University, Dharwar.
34.	_do_	Rocket-borne Riometer as a Technique for D-region Studies—29.9.65.	Aeronomy Conference at the University of Illionis, USA.
35.	Dr. Chandra S.	Geomagnetic Control of diffusion in the Ionosphere	International Seminar on Sounding Rocket Experiments and Techniques, Kodaika- nal.
36.	_do_	Ionospheric Investigations by Rockets and Satellites 10.1.65.	Indian Institute of Technology, Delhi.
37.	Sh. Verma M.R.	Fun with Periodic Table 24.8.65.	-do-
38.	-do-	Paper and Thinlayer Chromatography of dyes used in Writting inks and Fluids —30.10.65.	Shri Ram Institute for Industrial Research, Delhi.
39.	—do—	Physical Techniques in Chemical Analysis—12.3.66.	Physics Teachers Seminar N.P.L., NewDelhi.
40.	Sh. Chari S.S.	Greep of Green Carbon Mixes at Extrusion Temperatures—20/25-12-65.	Society of Theoretical and Applied Mechni- nics Conference, 10th Congress Madras.
41.	_do_	Rheology a sPhysics Course for Higher Secondary Students—15.3.66.	Physics Teachers Seminar N.P.L. New Delhi.
42-	Dr. Ram Parshad	Millimeter Waves—6.11.65	Institute of Telecommunication Engineers, New Delhi.
43.	_do_	Electronics, Old and New 12.3.66.	Physics Teachers Seminar, N.P.L., New Delhi.
44.	_do_	Time and Frequency —13.3.66.	_do_
45.	Sh. Bansal T.D.	What is Physics? Why does matter behave as it does un-	_do_

	Name	Subject and Date	Place
		der various influences? Heat and Temperature—11.3.66.	
46.	_do_	Fundamental Units of Measurements 12.3.66	_do_
47.	_do_	Improvisation of Instruments for Higher Secondary Classes 13.3.66.	_do_
48.	_do_	Thermometery—15.3.66.	—do—
49.	Dr. Shah V.V.	Properties of thin films and their applications 11.3.66.	Physics Teachers Seminar NPL, New Delhi.
50.	Dr. Saxena B.D.	Maser and Laser 12.3.66	—do—
51.	_do_	Infrared, its detections and applications—15.3.66	—do—
52.	_do_	Production, deduction and uses of infrared radiation 2 lectures. Dec. 26/Jan. 3, 1965	Winter School in Physics, Agra Uni- versity, Agra.
53.	—do—	Interpretation of 3 bands of—quartz.—12.3.65.	Physics Department University of Allahabad.
54.	_do_	Spectroscopic analysis of Petroleum fractions - a survey of ultraviolet, infrared Raman, X-ray Flourecence and N.M.R. work 27.3.65.	Institute of Patroleum Dehradun.
55.	—do—	General talk 28.3.65.	Physics Society, DAV College, Dehradun.
56.	_do_	Infrared Spectra of Quartz and silicate structures. 11.6.65	Instt. of Physical Chemistry, University of Gottingen (West Germany)
57.	_do_	Infrared Spectra of silicates 25.6.1965.	Instt. of Physical Chemistry, Univ. of Freiburg, West Germany,

	Name	Subject and Date	Place
58.	—do—	Spectra of Crystals with special reference to silicate structures. 6.6.1965.	Optics Department, Schott and Gen. Co. Mainz, West Germany.
59.	_do_	Infrared Spectra of Silicates (Morning) (2) Hydroxyl frequencies of micas (Evening) 16.7.1965.	Department of Physical Chemistry University of Liege, Belgium.
60.	—do—	Scattering of light in Crystals —Survey of work done in India, —July 23, 1965.	Physicalische Institute Technische. Hoche- chule, Munich, West Germany.
61.	_do_	Interpretation of 3 bands of —quartz,—August 17, 1965.	8th European Congress of Molecular Spectroscopy Copenhagen (Denmark).
62.	_do_	Spectra of Silicates August 24, 1965.	Institute of Physical Chemistry, University of Dresden, East Germany.
63.	Dr. P.T. John	Micromeritics—13.3.66.	Physics Teachers Seminar, NPL N. Delhi.
64.	Bindal V.N.	Applications of Ultrasonics —13.3.66.	—do—
65.	Dr. Ramdas L.A.	Surface Phenomenon and Evaporation Control 13.3.66.	—do—
66-	Dr. Agarwal B.K.	Photo Elasticity, 14.3.66.	_do_
67.	Dr. Ali Z.	X-ray and Crystallography —14.3.66.	do
68.	Sh Wasan V.P.	Pyrometry for Higher Secondary Classes. 14.3.66.	—do—
69.	Sh. Rama- murthy	Ferromagnetic and Ferroelectric ceramic materials 13.4.56	_do_
70.	Dr. Pancholy M.	Architectural A c o u s t i c s -13.4.66.	College of Architecture Chandigarh.

	Name	Subject and Date	Place
71.	—do—	Audiometer Calibration —3/4.4.65.	All India Workshop on Speech and Hear- ing in Vellore, Chris- tian Medical College Hospital, Vellore.
72.	_do_	Problems in Auditoria Designs.—31.5.65.	Institute of Telecom- munication Engineers, New Delhi.
73.	Dr. Dhir	Galvanomagnetic Effects in Iron Whiskers.	Indian Institute of Technology, Kanpur.
74.	_do_	Surface impedance of super- conductors.	_do_

APPENDIX XIX

BUDGET

Head	Actual Expenditure (In Lakhs)
Pay of Officers	7.732
Pay of Establishment	12.933
Allowances and Honoraria	9.527
Contingent	8.166
Maintenance	0.139
Chemical and Apparatus	3.573
Total Recurrin	ng 42·070
Capital	5.133
Pilot Plant	12.425
TOTAL	59-628

APPENDIX XX

STAFF

S. No.	Category	Staff in 1.4.65	Position on 31.3.66
1.	Director		1
2.	Scientific Officers	57	78
3.	Scientific (JSA/J.T.A.		
	and above)	97	105
4.	Auxiliary Technical	216	234
5.	Administrative and		
	House Keeping	118	116
6.	Class IV	254	274
	Glass Technology	Unit	
1.	Glass Technologist	1	1
2.	Scientific Officers	1	1
3.	Scientific Assistants	3	4
4.	Auxiliary Technical	25	26
5.	Cost Accountant	1	1
6.	Class IV	2	2
D	evelopment-cum-Production Components and Pi		ronic
1.	Scientific Officers	4	. 4
2.	Scientific Staff	18	18
3.	Auxiliary Technical	103	96
4.	Administrative	10	10
5.	Class IV	1	1

APPENDIX XXI

EMMBERSHIP OF COMMITTEES

EXECUTIVE COUNCIL

Chairman

Sir A. Ramaswami Mudaliar, India Steamship House, 21, Old Court House Street, Calcutta 1-.

Members

- Dr. D. S. Kothari
 Chairman,
 University Grants Commission,
 Bahadur Shah Zafar Marg,
 New Delhi 1.
- 2. Shri G.R.S. Rao Ewart House, Bruce Street, Fort, Bombay.
- Prof. R.C. Mazumdar, Head of the Dept. of Physics, University of Delhi, Delhi - 7.
- Dr. S. Chandrashekhar, Prof. of Physics, University of Mysore, Mysore - 2.
- Dr. A. K. Saha Saha Institute of Nuclear Physics, 92, Acharya Prafulla Chandra Road, Calcutta - 9.
- Shri J. C. Kapoor President and Chief Executive Officer, Air Conditioning Corporation Ltd., E -2, Gillander House, Calcutta -1.
- Shri B.V. Baliga Managing Director, Bharat Electronics Ltd., Jalhalli P.O., Bangalore -13.
- Dr. J. N. Nanda
 Director,
 Defence Research Laboratory (Material),
 Kanpur.

- Dr. Lal C. Verman Director, Indian Standards Institution, Manak Bhavan,
 Bahadur Shah Zafar Marg, New Delhi -1.
- Scientific and Industrial Research, Rani Marg, New Delhi -1.
 - Financial Adviser to CSIR, New Delhi.
 - Dr. A. R. Verma Director, National Physical Laboratory, Hillside Road, New Delhi -12.

Secretary

Shri Lalit Mohan Administrative Officer, National Physical Laboratory, Hillside Road, New Delhi -12.

Members of the Scientific Subcommittee

Chairman

Dr. A. R. Verma Director, National Physical Laboratory, Hillside Road, New Delhi -12.

Members

- 1. Dr. S. Chandrashekhar, Prof. of Physics, University of Mysore, Mysore -2.
- Dr. A. K. Saha
 Saha Institute of Nuclear Physics,
 92, Acharya Prafulla Chandra Road,
 Talcutta -9.
- Shri J. C. Kapoor, President and Chief Executive Officer, Air Conditioning Corporation Ltd., E -2 Gillander House, Calcutta -1.
- Shri B.V. Baliga Managing Director, Bharat Electronics Ltd., Jalhalli P.O., Bangnlore -13.
- Dr. J. N. Nanda Director, Defence Research Laboratory (Material), Kanpur.

Dr. Lal C. Verman
 Director,
 Indian Standards Institution,
 Manak Bhavan,
 9, Bahadur Shah Zafar Marg,
 New Delhi -1.

Members of the Building and Finance Subcommittee

Chairman

Dr. A. R. Verma Director, National Physical Daboratory, Hillside Road, New Delhi -12.

Members

- 1. Secretary, C.S.I.R. Rafi Marg, New Delhi -1.
- 2. Architect, C.S.I.R. Rafi Marg, New Delhi - 1.
- Dr. Lal C. Verman Director-General, Indian Standards Institution, Manak Bhavan,
 Bahadur Shah Zafar Marg, New Delhi - 1.
- 4. Financial Adivisor C.S.I.R., New Delhi.

Sub-committee for the Development-cum Production Unit of Electronic Components.

Chatrman

Shri B.V. Baliga Managing Director, Bharat Electronics Ltd., Bangalore.

Members

- Dr. A. Rao
 Atomic Energy Fstablishment Bombay.
- 2. Dr. Amarjeet Singh
 Director,
 Central Electronics Engineering
 Research Institute,
 Pilani.
- 3. Representative of Director-General of Scientific and Industrial Research, New Delhi.

- 4. Financial Adviser to C.S.I.R., New Delhi.
- Director, National Physical Laboratory, Hillside Road, New Delhi - 12.

Secretary

 Shri T.V. Ramamurti, Officer Incharge, D.P.E.C. N.P.L., New Delhi.

Advisory Committee of Rain and Cloud Physics Research Unit.

Chairman

 Dr. K.R. Ramanathan, Director, Physical Research Laboratory, Navrangpura, Ahmedabad - 9

Member

- Shri P.R.Krishna Rao, Director-General of Observatories, Lodi Road, New Delhi - 3.
- Group Captain S.Das Sarma, Director of Meteorology, Air Headquarters, New Delhi
- 4. Shri Baleshwar Nath,
 Minor Irrigation Team,
 Committee on Plan Projects,
 Planning Commission, Link House,
 Mathura Road, New Delhi.
- Director, National Physical Laboratory, Hillside Road, New Delhi.
- Shri C.Balasubramaniam
 Agricultural Meteorologist,
 Coimbatore.
 (Representative of the Deptt. of
 Agriculture and Irrigation, Madras State).
- Command Meteorological Officer, Headquarters Operational Command, India Air Force, New Delhi.
- 7. Prof. P.S.Gill,
 Director,
 Central Scientific Instruments Organisation.
 Chandigarh.
- Shri A.K.Roy
 Suit No. 3, P-286, Darga Road,
 Calcutta.

Secretary

 Dr. Bh. V.Ramanamurthy, Officer-in-Charge, Rain and Cloud Physics Research Unit, N.P.L. Building, Pusa Road, New Delhi.